

SUDBURY & DISTRICT BOARD OF HEALTH 2016 COST-SHARED OPERATING BUDGET

City of Greater Sudbury Finance Committee December 8, 2015



WE ARE PART OF A HEALTHY COMMUNITY





2016 COST-SHARED OPERATING BUDGET SUMMARY



2016 COST-SHARED OPERATING BUDGET SUMMARY

Total of \$22,873,326 or 0.5% decrease over 2015:

- **2.5%** municipal levy increase
- 0% provincial grant increase

Within a context of fiscal constraint:

- Maintains compliance with Ontario public health law and required standards
- Maintains local public health services and critical surge capacity

CGS \$143,869

WHAT IS NEW OR ANTICIPATED TO CHANGE?

- 1. New public health funding model
- 2. Review of the public health programs 2016
- 3. Health system transformation



ONTARIO PUBLIC HEALTH SYSTEM SUDBURY & DISTRICT HEALTH UNIT

PUBLIC HEALTH STRUCTURE AND MANDATE

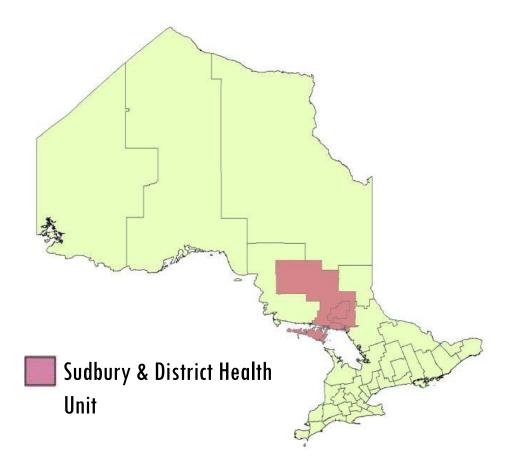
- Health Protection and Promotion Act
 - Ontario Public Health Standards
 - Ontario Public Health Organizational Standards

OFFICE CONSOLIDATION	CODIFICATION ADMINISTRATIVE				
Health Protection and Promotion Act	Loi sur la protection et la promotion de la santé				
Revised Statutes of Ontario, 1990 Chapter H.7	Lois refondues de l'Ontario de 1990 Chapitre H.7				
as amended by: 1992, Chapter 22, s. 16; 1994, Chapter 26, s. 71; 1996, Chapter 2, s. 67; 1997, Chapter 15, s. 5; 1997, Chapter 28, Sched; 1997, Chapter 18, Sched, D, ss. 1-16; 1998, Chapter 18, Sched, G, s. 55	tel qu'il est modifié par : Fart. 16 du chap. 32 de 1992; Fart. 71 du chap. 26 de 1994; Fart. 67 du chap. 26 de 1996; Fart. 5 du chap 15 de 1997; Fannexe du chap. 26 de 1997; Isart. 1 16 de fannexe D du chap. 20 de 1997; Fart. 55 de Fannexe G du chap. 19 de 1998				
and the Regulations thereunder (as amended)	et ses règlements d'application (tels qu'ils sont modifiés)				
April 23, 1999	23 avril 1999				
©Printed by the Queen's Printer for Ontario	©Imprimé par l'Imprimeur de la Reine pour l'Ontario				
æ	1000 0.7778-0440				

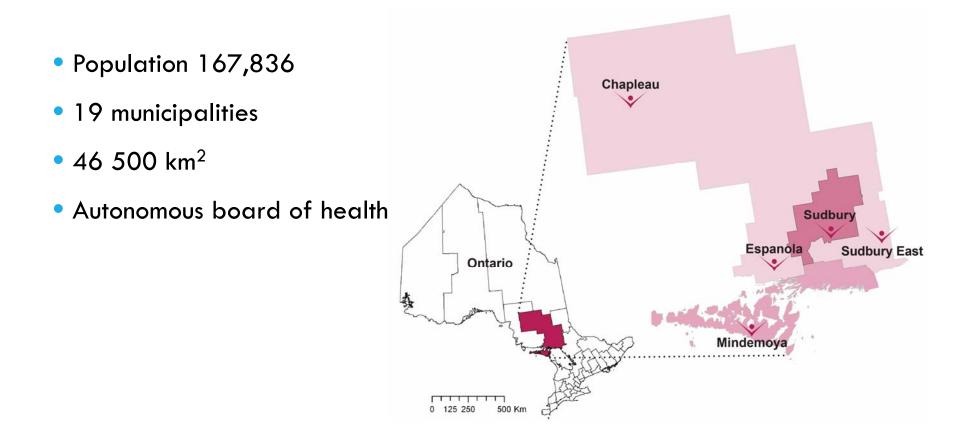
BOARDS OF HEALTH

36 boards of health in Ontario

Local public health regions defined by municipal boundaries



SUDBURY & DISTRICT BOARD OF HEALTH



SUDBURY & DISTRICT BOARD OF HEALTH Health Protection and Promotion Act Municipal Act

MEMBERS AND AREAS

2 to 7 Greater Sudbury (at least one councillor; at least one non-councillor)

1 Manitoulin/Killarney

1 Espanola & area

1 French River & area

1 Chapleau & area

2 Provincial appointees (up to 5 possible)

13 TOTAL



SUDBURY & DISTRICT HEALTH UNIT — MAIN OFFICE

1300 PARIS STREET, SUDBURY

HEALTH UNIT — DISTRICT OFFICES

Chapleau



Espanola



Mindemoya







250 PERMANENT FULL-TIME & PART-TIME





FUNDING 2016

HOW IS PUBLIC HEALTH FUNDED? HEALTH PROTECTION AND PROMOTION ACT

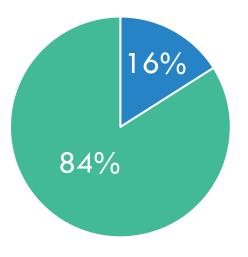
Boards of health approve the budget

 "...shall give annually to each obligated municipality in the health unit a written notice... of the amount that the board of health estimates will be required to defray the expenses... required for the performance of the board's functions and duties."

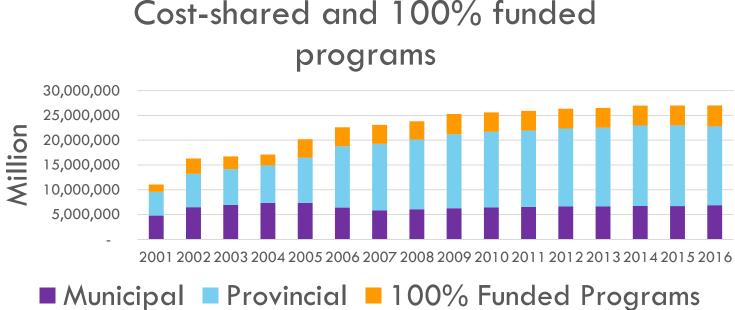
Minister may make grants...

- 1. 100% provincially funded programs
- Cost-shared municipal/provincial

100% Funded Cost-Shared



SUDBURY & DISTRICT BOARD OF HEALTH **BUDGET HISTORY 2001-2016**

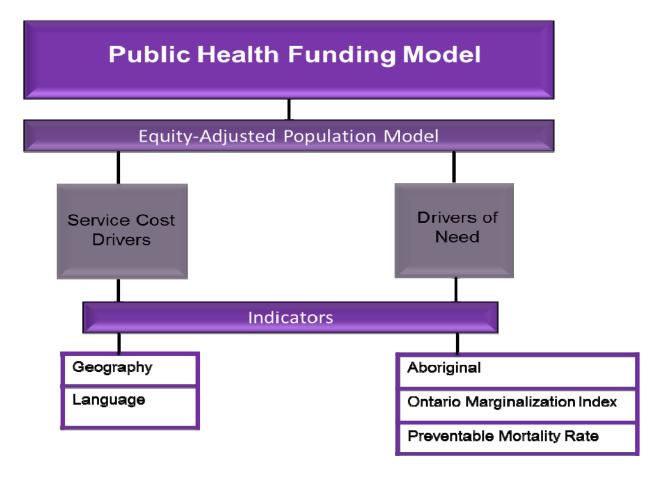


Cost-shared and 100% funded

WHAT IS NEW OR ANTICIPATED TO CHANGE?

- 1. New public health funding model
 - ~\$300,000 shortfall 2015
 - ~\$560,000 predicted shortfall for 2016
- 2. Review of the public health programs 2016
- 3. Health system transformation

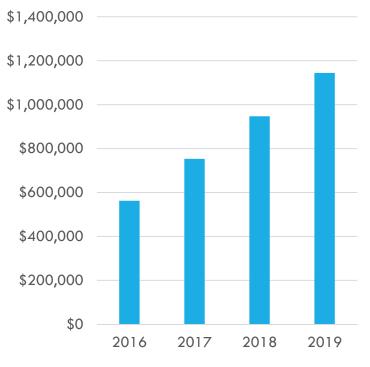
NEW: 2015 public health funding model for cost shared programs 2015



NEW PUBLIC HEALTH FUNDING MODEL 2015

- 28 of 36 boards receive 0% for foreseeable future
- Any growth in public health envelope applied to 8 boards
- Fiscal 2015 impact to SDHU \$297,860
- 2015 managed with SDHU contingency plan
- Projected SDHU 2016 deficit of \$562,645 without cost saving measures

5 Year Shortfall Projections if No Cost Saving Measures*



*Assumptions re fixed costs and minimal/no revenue increases

COST SAVING MEASURES 2016

Non-staff Related (40%)

- Staff development
- Funding for summer student positions
- Professional memberships
 & meetings
- Consultation fees
- Children's Water Festival
- Media and advertising
- Cost realignment to 100% funded programs

Staff Related (60%)

- Reductions
 - One manager (2015)
 - Three support
 positions (net) October
 2016
 - Other cost reduction targets will be met by attrition (vacancy management process)

ADVOCACY

PROVINCIAL PUBLIC HEALTH FUNDING FORMULA (MOTION #45-15)

THAT the Sudbury & District Board of Health endorse the public health funding advocacy work planned by the Association of Local Public Health Agencies (alPHa)

> 2 Carlton Street, Suite 1306 Toronto, Ontario M/58 113 Tel: (416) 595-0006

Association of Loca

Agencies

PUBLIC HEALTH

PROVINCIAL PUBLIC HEALTH FUNDING (Motion #49-15)

THAT the Sudbury & District Board of Health call on the Ministry of Health and Long Term Care to increase investments in public health, ensuring Ontarians benefit from a world-class public health system within Ontario's transformed health system

tion of Local PUBLIC HEALTH

alPHa's members are the 36 public health units in Ontario,

alPHa Sections: Boards of Health

Section Council of Cintario

Medical Officers of Health (COMOH)

Affiliate Organizations:

ANDSOOHA - Public Health Nursing Management

November 3, 2015

Hon, Eric Hoskins Minister of Health and Long-Term Care 10th Floor, Hepburn Block 80 Grosvenor Street Toronto, Ontario M7A 2C4

Dear Minister Hoskins;

Re: Public Health Funding Model

On behalf of member Medical Officers of Health, Boards of Health and Affiliate organizations of the Association of Local Public Health Agencies (and of Directors dialogue



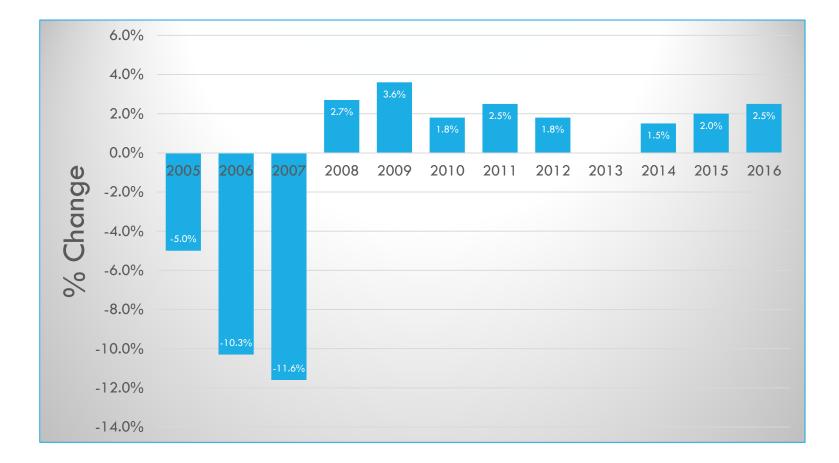
Health Unit

Service de santé publique

2016 COST-SHARED BUDGET DETAIL

2016 Expenditures	Comparison with the respective 2015 budget line	Contribution to overall 0.5% decrease
Salary	1.4%	0.9%
Pension and Benefits	-1.5%	-0.2%
Non-salary	-9.9%	-1.2%
Total budget		-0.5%

YEAR OVER YEAR: SDHU MUNICIPAL PUBLIC HEALTH FUNDING



	2015	%	2015	2016		Monthly
Municipal Levy	Population* Population		Levy	Levy	Difference	Billing
Assiginack (Township of)	767	0.457%	30,578	31,471	893	2,623
Baldwin (Township of)	514	0.306%	20,363	21,073	710	1,756
Billings (Township of)	516	0.307%	20,498	21,142	644	1,762
Burpee and Mills (Township of)	276	0.164%	11,089	11,294	205	941
Central Manitoulin (Township of)	1,767	1.053%	70,767	72,515	1,748	6,043
St. Charles	1,154	0.688%	45,565	47,379	1,814	3,948
Chapleau (Township of)	2,025	1.207%	81,520	83,120	1,601	6,927
French River	2,408	1.435%	95,431	98,822	3,391	8,235
Espanola Town	4,470	2.663%	180,513	183,388	2,876	15,282
Gordon/ Barrie Island	443	0.264%	18,145	18,180	35	1,515
Gore Bay Town	793	0.472%	31,922	32,504	582	2,709
Markstay-Warren	2,360	1.406%	94,826	96,825	1,998	8,069
Northeastern Manitoulin & the Islands (Town)	2,225	1.326%	88,845	91,315	2,470	7,610
Nairn & Hyman (Township)	408	0.243%	16,264	16,734	471	1,395
Killarney	350	0.209%	14,180	14,393	213	1,199
Sables-Spanish River (Township of)	2,785	1.659%	111,896	114,247	2,351	9,521
City of Greater Sudbury	144,212	85.924%	5,773,378	5,917,248	143,869	493,104
Tehkummah (Township of)	363	0.216%	14,651	14,875	224	1,240
TOTAL	167,836	100%	6,720,431	6,886,526	166,095	573,877
Per Capita Rate			39.750	41.03	1.28	

WHAT IS NEW OR ANTICIPATED TO CHANGE?

1. New Public Health Funding Formula

2. Review of the public health programs 2016

When I released the Patients First: Action Plan for Health Care, I committed to transforming our health care system to make it more transparent, accountable, and sustainable.

Our government continues to work toward this commitment, and I am pleased to formally announce a review and modernization of the Ontario Public Health Standards (OPHS).

Source: Minister Hoskins letter to boards of health, November 16, 2015

3. Health system transformation

We must never take our eyes off the goal of true integration. End-toend, population-based integration across the health care system. That includes public health; it includes primary care; and it includes home and community care. An integrated system, for the benefit of our patients.

Source: Minister Hoskins speech to Ontario Hospital Association, Health Achieve Convention, November 4, 2015



MUNICIPAL PARTNERSHIPS

HEALTHY WEIGHTS IN THE CITY OF GREATER SUDBURY



Healthy Kids Panel

Local Action

ncal Action





Sustainable Mobility Initiatives















SUBSTANCE MISUSE PREVENTION

Community Drug Strategy



for the City of Greater Sudbury

A Call to Action

Substance misuse affects everyone. From the challenges of keeping medications away from children and teens to alcohol misuse in teens and adults; to experimentation with substances and addictions, and accidental poisonings – substance misuse affects all of society.

Experimentation with alcohol, marijuana and other drugs can lead to decisions that put lives at risk. While prescription drugs are intended to restore and maintain health, they can lead to addiction, crime, financial burdens and injury when not used as prescribed. Illegal drugs and related crimes are a source of fear and destruction in our communities. Each year, drinking and driving kills and injures people in our community.

However we are making a difference.

Pregnant moms are aware of the potential harmful effects of drugs on their unborn babies, therefore they avoid drugs. Parents keep medication out of reach of their children. Educators and parents implement programs to build resiliency in youth to help them make decisions to avoid the dangers of experimenting with drugs. Doctors and pharmacists remind their clients about the risks of misusing prescribed drugs. Friends stop friends from driving impaired.

And we know that we can all do more. We can:

- · Learn about drugs that are commonly misused.
- · Talk to your family and neighbours about what we have learned.
- Dispose of any old or unused medications.
- Get involved. Our ideas can help find solutions to prevent the initiation of and the harms associated with drug use.
- Let people know we care if we are concerned about their use of substances.
- Seek professional help for ourselves or someone we love.

Together, across all sectors and with an engaged community, we can make a difference.

This Community Drug Strategy report has been created through extensive consultation and provides guidance for our next steps. It is our collective *CALL TO ACTION*.



BELL PARK MAIN BEACH BLUE FLAG



2016 COST-SHARED OPERATING BUDGET SUMMARY

Total of \$22,873,326 or 0.5% decrease over 2015:

- **2.5%** municipal levy increase
- 0% provincial grant increase

Within a context of fiscal constraint:

- Maintains compliance with Ontario public health law and required standards
- Maintains local public health services and critical surge capacity

CGS \$143,869



PUBLIC HEALTH

A great return on investment!

PUBLIC HEALTH — A GREAT RETURN ON INVESTMENT!

EARLY CHILDHOOD DEVELOPMENT

Every \$1 spent on early childhood health and development saves up to \$9 in future spending on health, social, and justice services. ROI=800%

HEALTHY SMILES

Every \$1 invested in adding fluoride to drinking water saves \$38 in dental care. ROI=3700%

CHRONIC DISEASE PREVENTION

Every \$1 invested in tobacco prevention programs saves up to \$20 in future health care costs. ROI=1900%

VACCINATION

Every \$1 spent on immunizing children with the measles-mumpsrubella vaccine saves \$16 in health care costs. ROI=1500%

Canadian Pubic Health Association. (2013). Public health: A return on investment. Retrieved May 15, 2014, from <u>https://www.youtube.com/watch?v=TVZxtuZhN_M</u>

SUDBURY & DISTRICT HEALTH UNIT

MISSION

WORKING WITH OUR COMMUNITIES TO PROMOTE AND PROTECT HEALTH AND TO PREVENT DISEASE.

VISION

HEALTHIER COMMUNITIES IN WHICH THE SUDBURY & DISTRICT HEALTH UNIT PLAYS A KEY ROLE.



© 2015, SUDBURY & DISTRICT HEALTH UNIT

This presentation was prepared by staff at the Sudbury & District Health Unit.

This resource may be reproduced, for educational purposes, on the condition that full credit is given to the Sudbury & District Health Unit.

This resource may not be reproduced or used for revenue generation purposes.