

Budget 2021 Sudbury M


Proposed 2021 Budget

Presentation to Finance & Administration Committee


Tuesday, January 19, 2021

Ed Archer, Chief Administrative Officer

2021 Proposed Budget Summary



- \$630 million Operating Budget
- \$134 million Capital Budget
- Tabled Draft Budget 3.9% property tax increase after assessment growth
 - Includes impacts of COVID-19 and increases to deliver municipal services



Property Tax Impacts by the Dollar

Budget direction received on November 3

3.9% with options to reduce to 3.0% and 2.2%

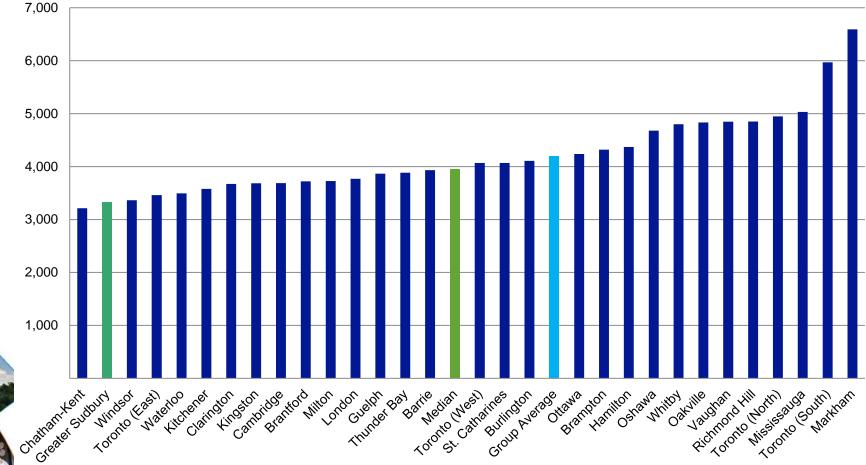
What a 3.9% Investment Represents for Taxpayers in 2021

Property Tax Increase	\$230,000	\$350,000	\$450,000
Annual			
Annual 2021 Property Tax increase - 3.9%	\$120	\$183	\$235
2021 Property Tax Increase with special capital levy - 5.4%	\$166	\$253	\$325
Monthly			
Monthly 2021 Property Tax increase - 3.9%	\$10	\$15	\$20
2021 Property Tax Increase with special capital levy - 5.4%	\$14	\$21	\$27
	Annual Annual 2021 Property Tax increase - 3.9% 2021 Property Tax Increase with special capital levy - 5.4% Monthly Monthly Monthly 2021 Property Tax increase - 3.9%	Annual Annual 2021 Property Tax increase - 3.9% \$120 2021 Property Tax Increase with special capital levy - 5.4% \$166 Monthly Monthly 2021 Property Tax increase - 3.9% \$10	Annual Annual 2021 Property Tax increase - 3.9% \$120 \$183 2021 Property Tax Increase with special capital levy - 5.4% \$166 \$253 Monthly Monthly 2021 Property Tax increase - 3.9% \$10 \$15

2020 BMA Study

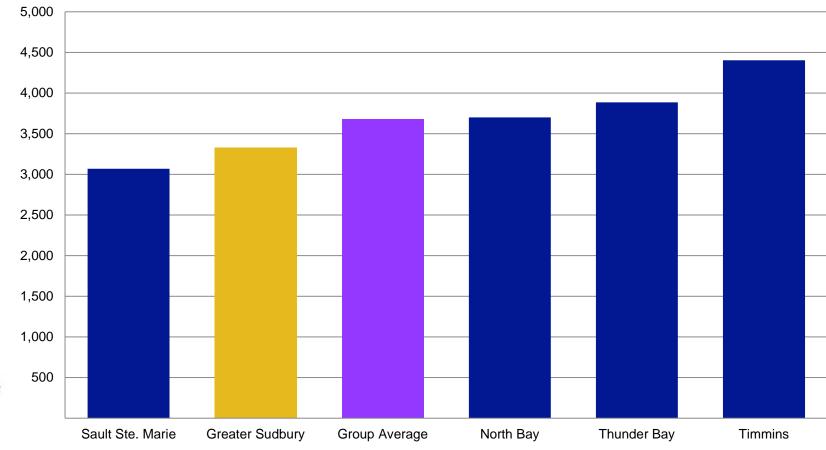
How Do We Measure Up?

Greater Sudbury Property Taxes Among the Lowest in Ontario



How Do We Measure Up?

Greater Sudbury Property Taxes Among the Lowest In Northern Ontario



2020 BMA Study



Long-term Plans

▶ Council's Strategic Plan Priorities
















Asset Management and Service Excellence Business Attraction, Development and Retention Climate Change Economic Capacity and Investment Readiness Housing


Create a Healthier Community Strengthen Community Vibrancy






Roadmap to Build the 2021 Budget

- Initial Budget Tax Increase 7.9% (after assessment growth)
 - Funding from one-time sources for COVID-19 1.6% or \$4.7 million
 - Additional COVID-19 Funding 0.6% or \$1.8 million
 - Service Level Changes 1.8% or \$5.1 million
- Revised Tax Levy Increase 3.9% (after assessment growth)



Roadmap to Build the Budget

- Service Level Adjustments
 - Enterprise-wide service level adjustments
 - Limited hiring of summer students and administrative adjustments
 - Selected service level adjustments
 - Alternatives for museums, pools and arenas
 - Accepting increased risk
 - Deferral of debt repayments, reducing capital recoveries for fleet as well as fuel prices




2021 Budget Risks

COVID-19

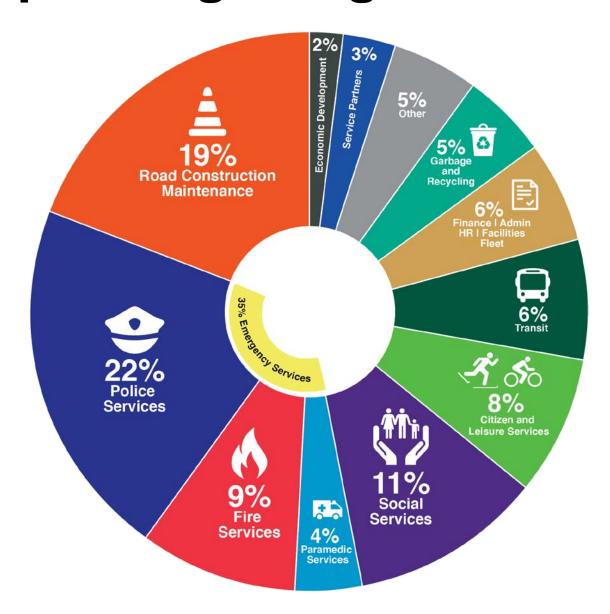
- Decreasing revenues
- Higher PPE expenditures
- Enhanced homelessness and social service initiatives
- Impacts for service partners

Other Considerations

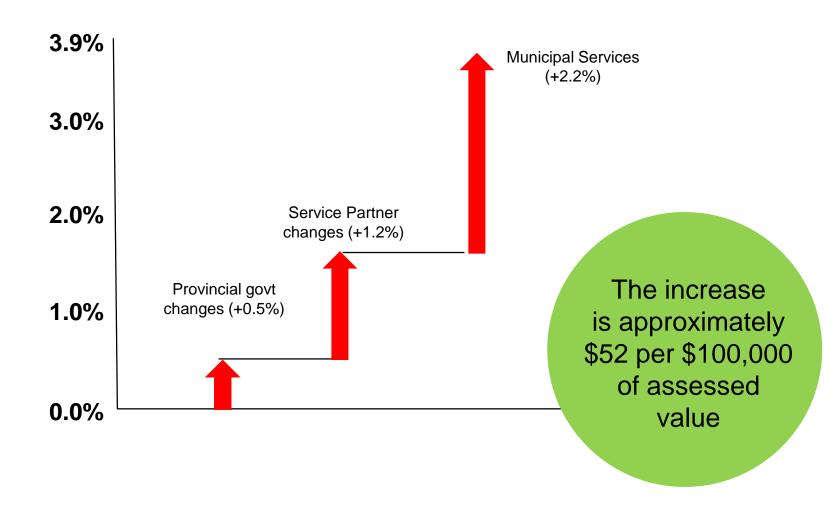
- Asset condition
- Local economy reliance on commodity prices (base metals)
- Economic development
- Funding from senior levels of government



2021 Operating Budget – \$630 Million



2021 Budget Increases



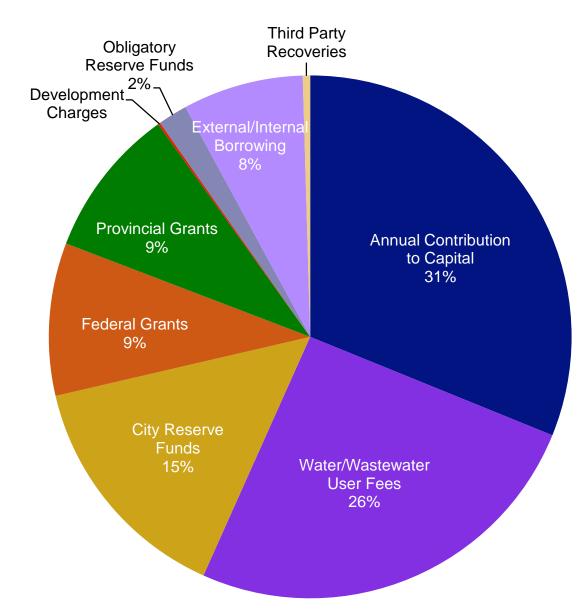
2021 Operating Budget Pressures Employee Roads Contractual Benefit and COVID-19 maintenance increases **WSIB** and winter **Impacts** changes control **Asset** Assessment Utility Service condition **Partners** costs

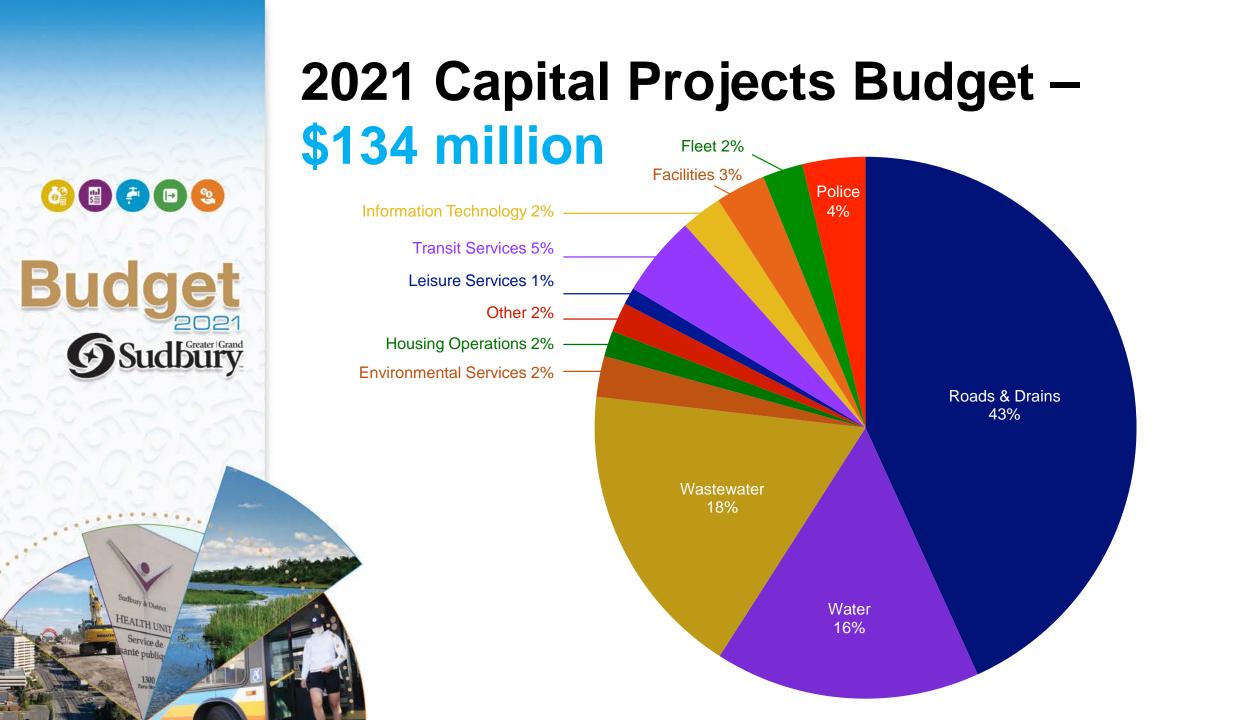
Loss of

revenue

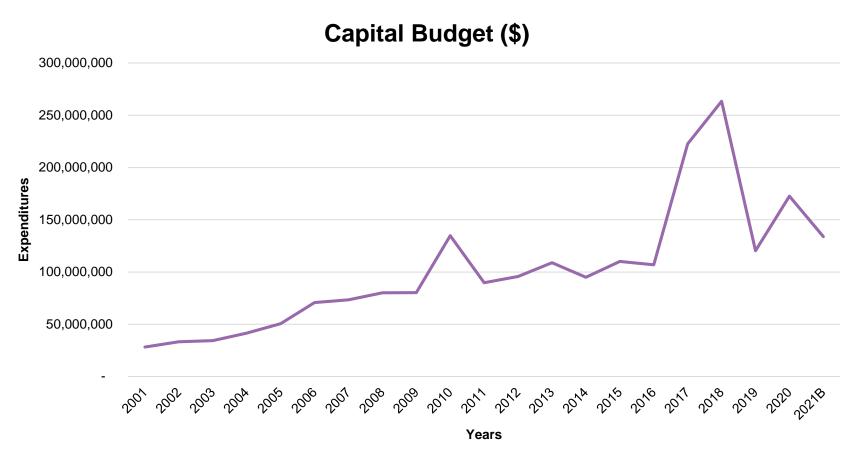
Growth

Operating Budget Funding Sources





Asset Renewal is Increasingly Important



2021 Capital Investment Summary




Significant amount of Road work – nearly half of the capital budget



Substantial asset renewal work in other asset categories



Investments in technology to enable customer service improvements and more efficient daily service delivery



2021 Capital Investment Summary



Services that support a community experiencing strong economic and employment growth



Investments in various projects to enhance Transit ridership and quality of life



Improved community resilience – water and wastewater projects that will improve quality, reliability and customer service




Business Cases for Service Level Changes



Provided as directed by Council resolutions:

- ► \$6 million (2021 Impact)
- ► Total of 27 business cases
- ► Future year impacts, if approved

Water/Wastewater Budget



Budget 2021 Sudbury

- ➤ 100% user-pay
- Maintains current services and service levels
- ► Rate increase of 4.8%, consistent with the Long-term Financial Plan

Annual impact on a typical user (200 M³) - \$64.19 or approximately \$5.34/month

Service Partners



Self-funded; no effect on tax levy



7% increase over 2020 Budget; 54% of its budget from the tax levy




5% increase over 2020 Budget; 30% of its budget from the tax levy



4.8% increase over 2020 Budget; 92% of its budget from the tax levy



5.7% increase over 2020 budget transitioning to new governance model




Options for Lowering the Tax Levy



Options for a lower tax levy change in accordance with Council's direction




To be published as part of the staff report containing the motions to support deliberations



Next Steps: 2021 Budget Schedule

January - March Schedule

- Review of proposed budget by Members of Council
- Council Q&A process from January 19 to budget finalization
- Budget deliberations in February and March 2021
- March 2021 Approval of Operating and Capital Budgets



Budget Engagement Results

November 27, 2020 to January 15, 2021



2,600

Visits to the Over to You Budget page (1,100 for 2020) 507

Surveys completed (164 for 2020)

160

Ideas received (22 in 2020)






22

Visits to the the À toi la parole Budget project page (6 in 2020) 4

surveys completed (0 for 2020)



Budget Engagement Results

Top 3 services identified as very important:



91%
Drinking Water,
Wastewater and
Stormwater

83%
Winter
Maintenance


77%
Road Maintenance and Construction



2020

87%
Road Maintenance and Construction and Winter Maintenance

81% Emergency Services 80%
Drinking Water,
Wastewater and
Stormwater



Budget Engagement Next Steps

2021 Engagement Overview Report shared with City Council as soon as finalized:

Will be available publicly at:

- https://overtoyou.greatersudbury.ca/ https://atoilaparole.grandsudbury.ca/
- https://www.greatersudbury.ca/budget https://www.grandsudbury.ca/budget

February 10, 2021: Proposed Budget virtual information session for the community – details will be shared soon.

