

Finance and Administration Committee Agenda

Tuesday, April 23, 2024

Tom Davies Square Councillor McIntosh, Chair

4:30 p.m. Open Session, Council Chamber / Electronic Participation

City of Greater Sudbury Council and Committee meetings are accessible and generally held in the Council Chamber at Tom Davies Square unless otherwise stated on the agenda. Some meetings are broadcast on Eastlink at Eastlink's discretion. With the exception of closed meetings held in accordance with the *Municipal Act, 2001*, meetings are open to the public for attendance in-person. Where possible, meetings are livestreamed and the recordings are saved for public viewing on the City's website at: https://www.greatersudbury.ca/agendas.

Please be advised that if you make a presentation, speak or appear at the meeting venue during a meeting, you, your comments and/or your presentation may be recorded and broadcast.

By submitting information, including print or electronic information, for presentation to City Council or Committee you are indicating that you have obtained the consent of persons whose personal information is included in the information to be disclosed to the public.

Your information is collected for the purpose of informed decision-making and transparency of City Council decision-making under various municipal statutes and by-laws and in accordance with the Municipal Act, 2001, Planning Act, Municipal Freedom of Information and Protection of Privacy Act and the City of Greater Sudbury's Procedure By-law.

For more information regarding accessibility, recording your personal information or live-streaming, please contact Clerk's Services by calling 3-1-1 or emailing <u>clerks@greatersudbury.ca.</u>

3

24

33

- 1. Call to Order
- 2. Roll Call
- 3. Declarations of Pecuniary Interest and the General Nature Thereof
- 4. Presentations
 - 4.1 2024 Development Charges Background Study and By-law

This report to follow and presentation will provide information regarding the proposed changes to the development charges by-law and proposed development charges rates as calculated through the 2024-2033 Development Charge Background Study in accordance with the Development Charges Act.

4.2 Advanced Meter Infrastructure (AMI) Project Close Out Report This report and presentation provides information regarding the Automated

Meter Infrastructure (AMI) project including final project costs, installation completion rate, and final compliance tasks required.

- 5. Managers' Reports
 - 5.1 2024 Property Tax Policy This report recommends tax policy choices that will be used in determining final tax bills for 2024.
- 6. Members' Motions

7. Correspondence for Information Only

7.1 2023 Contract Award Report

This report provides information regarding Contract Awards valued at \$250,000 or greater awarded from January 1, 2023 to December 31, 2023, including previously omitted Contract Awards from past reporting periods.

- 8. Addendum
- 9. Civic Petitions
- 10. Question Period
- 11. Adjournment



Advanced Meter Infrastructure (AMI) Project Close Out Report

Presented To:	Finance and Administration Committee
Meeting Date:	April 23, 2024
Туре:	Presentations
Prepared by:	Michael Loken Water/Wasterwater Treatment & Compliance
Recommended by:	General Manager of Growth and Infrastructure

Report Summary

This report and presentation provides information regarding the Automated Meter Infrastructure (AMI) project including final project costs, installation completion rate, and final compliance tasks required.

Relationship to the Strategic Plan, Health Impact Assessment and Community Energy & Emissions Plan (CEEP)

The Automated Meter Infrastructure (AMI) Project addresses several objectives within the strategic plan, including:

- 1.2 "Establish Sustainable Asset Service Levels" through increasing the accuracy and frequency of water billing to help rate payers effectively manage their water consumption and resulting costs.
- 1.5 "Demonstrate Innovation and Cost-Effective Service Delivery" by maximizing the benefits of technology in the City's service delivery processes, in accordance with the City's IT Strategy.
- 4.4 "Invest in Transformative Facilities, Space and Infrastructure Initiatives" by replacing aging water meters with industry leading technology.

AMI also supports climate change initiatives by improving the quality of water consumption data which supports effective plant utilization, facility planning and long-term asset plans. These actions support Goal 5 of CEEP to *"decrease energy use in the potable water treatment and distribution system"*.

Financial Implications

The approved contract budget for the AMI project was \$17.189 M (inclusive of non-refundable HST) per Council Resolution 2019-207. This amount was subsequently increased by \$500,000 in July 2021 to account for unforeseen expenses due to the COVID-19 outbreak for a total installation budget of \$17.689 M. The actuals to date and projected costs to complete the project are \$17.675 M. A breakdown of the budget and actuals are contained in the body of this report.

Including pre installation consultant costs and a repair contract for curb stop valves that was required to complete some installations, there will be a surplus in the overall approved AMI budget that will be returned to the Water and Wastewater Capital Financing Reserve Funds. These details will be reflected in a future Capital Status Update Report.

The original business case identified net operational savings and efficiencies of \$684,000 from the project. Approximately \$462,500 will be realized in 2024 and reflected in the 2025 and 2026 operating budgets. The remaining net savings and efficiencies are anticipated to be phased in over the 2025-2027 timeframe.

Background

Project History

Council approved the implementation of a City-wide Advanced Metering Infrastructure System (AMI) in June 2019 with the scope to:

- 1. Install smart water meters at all residential and ICI (Industrial, Commercial, and Institutional) accounts, along with sufficient radio transmitters to collect & transmit data on a near real-time basis.
- 2. Implement appropriate hardware and software solutions to allow for review of production and consumption data by both customers and CGS staff.
- 3. Perform significant asset renewal through the replacement of aging water meters to increase accuracy of measurements used for billing, reduce inefficiencies, and enhance customer service.

The project identified several key improvements, including:

- Enhancing customer service through:
 - Eliminating estimated water bills, performing billing only on metered data.
 - o Introducing a monthly billing cycle based on actual measurements.
 - Implementing a customer portal allowing users to view their consumption in real time and better understand and manage their water consumption decisions.
 - Providing proactive notification of frozen water service issues through automated alarming.
 - Allowing customers to create customized high-water consumption and leak detection alerts.
 - Streamlining move-in/move-out process for customers changing addresses.
- Creating operational efficiencies and savings by:
 - Eliminating manual water meter readings.
 - o Increasing water meter reliability and reducing meter reading exceptions.
 - Expediting special water meter read requests and providing same day final meter reads.
 - Minimizing high / low meter read field visits.
 - Assisting in detection of backflow events to safeguard our drinking water distribution system.
- Improving accuracy and completeness by:
 - Automatically detecting meter damage and tampering along with notifications of meters reporting consumption.
 - o Increasing meter accuracy and meter reading reliability.
 - Improving financial reporting.
- Strengthening distribution system management by:
 - o Increasing understanding and accountability for water loss across CGS distribution systems.
 - Utilizing AMI and district metering data to identify operational improvements and provide information to the Water/Wastewater Master Plan.
 - Improving system wide financial reporting.
- Creating societal benefits by:
 - Reducing energy consumption in treatment processes by reducing lost water.
 - Supporting water conservation initiatives.

The project consisted of three major contracts, which were awarded as follows:

- ISD19-18: Water Meter & Encoder Supply & Delivery Neptune Technology Group
- ISD19-02: AMI Technology Installation and Deployment KTI Utility Services (KUS)
- ISD19-03: Project Management Services for AMI Diameter Services

Contract Budget

The approved contract budget, along with current project costs are show below:

Contract or Itom	Spen	% Spont	
Contract or Item	Planned	Actual/Projected	% Spent
ISD19-18: Water Meter & Encoder Supply & Delivery	\$ 4,489,822.00	\$ 4,308,582.00	95.96 %
ISD19-02: AMI Technology Installation and Deployment	\$ 10,383,509.00	\$ 11,328,837.35	109.10 %
ISD19-03: Project Management Services for AMI	\$ 1,176,222.30	\$ 1,615,406.00	137.34 %
Contingency	\$ 1,639,968.18	\$ 422,944.34	25.79 %
Totals	\$ 17,689,521.48	\$ 17,675,819.69	99.92 %

The project contingency includes an additional \$153,000 for internal resources in 2024 and 2025 to continue the compliance program and complete outstanding meter installations.

Estimated annual operating savings are \$684,000, which will be achieved after several years of operation. The full estimate, along with projected savings for 2024 are as follows:

Departmention	Estimated Savings	
Description	Full Operation	2024
Elimination of meter reading costs	\$ 360,000	\$ 268,000
Meter maintenance efficiencies	\$ 40,000	\$ 0
Efficiencies in customer service and billing	\$ 182,000	\$ 182,500
Reduction of Non-Revenue Water	\$ 428,000	\$ 311,000
Additional annual costs (data analyst, customer portal, radio license, etc.)	- \$ 326,000	- \$ 299,000
Annual Net Benefit:	\$684,000	\$ 462,500

Project Schedule and Completion Rate

The initial project schedule set in 2020 did not anticipate the complexities that would result from the COVID-19 pandemic starting in early 2021. During the initial stages of the pandemic response, the project team followed advice and directives issued by Public Health Sudbury & Districts (PHSD), cancelling all in-home installations for the following periods:

- January 14th to February 16th, 2021.
- March 15th to June 6th, 2021.

The impact of these shutdowns was a 16-week delay. However, the pandemic caused a much larger effect as it extended through 2022 and 2023, including reduced labour availability and changing perceptions of the project. Throughout this period, KUS experienced historically high absenteeism (approximately 40%) and staff turnover (approximately one installer every two weeks) leading to low weekly installation rates. Delivery of the required radio transmitters also experienced delays due to microchip availability and global supply chain issues.

In addition to the labour and supply chain challenges, customer feedback when booking appointments showed increased questions concerning the AMI radio technology and an increased reluctance to allow inhome installations. To address these issues the project team, KUS call centre and KUS installers provided additional information regarding COVID-19 safety protocols, equipment specifications, and Health Canada information. In a vast majority of cases, the additional care and information provided through all stages of the booking and installation process resolved the concerns raised by the customers.

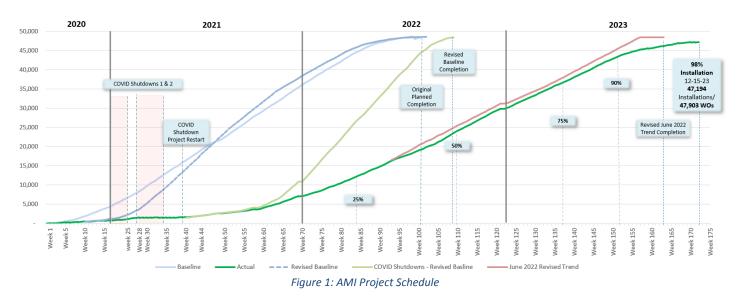
Thanks to the dedicated efforts of CGS staff, KTI Utility Services, and Diameter Services the status of meter installations at project completion is as follows:

Description	Number of Accounts	Percentage of Accounts
Completed Meter Installations	47,195	98.5%
Non-Compliant Accounts	652	1.4%
Installations pending service repairs (CGS)	50	0.1%
Total Work Orders	47,897	100.0%

Comparison to other AMI projects executed within the province shows this to be a high completion rate, as shown below:

Municipality	Project Completion Rate	Notes
A	97.3%	Project impacted by COVID-19 Pandemic
В	97.5%	Project impacted by COVID-19 Pandemic
С	98.2%	Project impacted by COVID-19 Pandemic
D	98.8%	Completed before the COVID-19 Pandemic
City of Greater Sudbury	98.5%	Project impacted by COVID-19 Pandemic

Figure 1 shows the complete project schedule, including the original and revised timelines presented to Council:



Meter Communications

The project contract indicated that all installations must achieve successful transmission of 98.5% of hourly readings and 96% of daily meter readings over a 30-day period.

Ana analysis of available data shows that the AMI system is collecting data from all wards at a success rate of over 99%, exceeding design targets.

Water/Wastewater Billing and Customer Portal

Several key project goals are tied to improvements in water billing services and the implementation of an online portal where customers could monitor their own water use. In 2022 Council approved new service contracts with Greater Sudbury Utilities (GSU) to include the AMI system. These contracts included new provisions covering:

- Billing 98% of customers within three (3) business days of the end of a billing period based on actual smart meter readings.
- Providing customer service in line with Council approved customer service standards.
- Operating and maintaining a comprehensive online customer portal.
- Utilizing existing GSU radio spectrum licenses to transmit water meter data.
- Operating and maintaining the radio towers and associated equipment required by the AMI system.

An analysis of the contract cost in 2022, with anonymized data provided by Diameter Services, showed that GSU remained a low-cost service provider even with the increased service provisions in the contracts:

Billing Utility	No. of Accounts	Annua	al Cost per Account	Reference Year
Utility 1	37,500	\$	59.41	2019
Utility 2	7,000	\$	54.28	2021
Utility 3	8,000	\$	41.68	2021
Utility 4	44,000	\$	36.92	2021
Utility 5	152,000	\$	33.33	2019
Greater Sudbury Utilities	48,400	\$	30.83	2022

The customer portal for water billing was implemented in January 2023 using SilverBlaze software. This is the same provider used by GSU for their electricity data customer portal, providing the use of a single log on for users to access both their water and electricity consumption.

City staff meet with representatives from GSU quarterly to identify improvements to the portal, resolve any outstanding issues and ensure reliable operation for our customers. Currently users can:

- Access hourly and daily water consumption data.
- Set personalized alarms to detect potential water leaks.
- See predicted consumption for the current billing period.
- Access current and historical billing information.

Examples of daily and hourly consumption data, along with the option for water leak detection alarms are shown in Figure 2, Figure 3 and Figure 4.

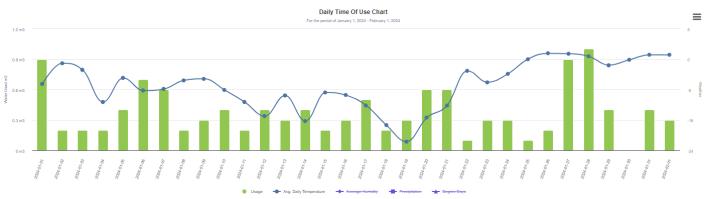


Figure 2: Example Daily Water Use Data

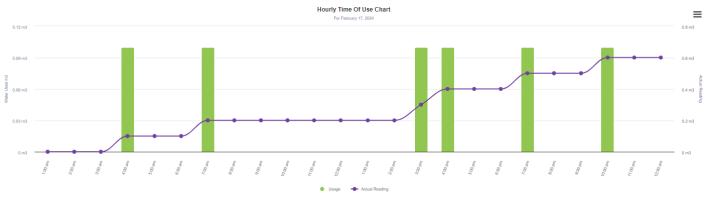


Figure 3: Example Hourly Water Use Data

Water Leak Alert 🕢:	
Enable Disable	
Minimum Usage per hour 🕜:	Hours of Continuous Usage 😱:
0.50	24
System Default	



Project Communication and Compliance Program

To achieve the outcomes approved by Council in 2019, the project team required detailed communications and compliance programs to encourage customers to schedule a meter replacement.

The communications plan consisted of the following steps, completed over an average of a 6-month period for each customer:

- 1) An initial booklet with information on the project, including instructions on how to book an appointment and details for a virtual open house.
- 2) A reminder letter to change their meter.
- 3) Phone calls from the KUS call centre to arrange for an appointment.
- 4) Canvasing and/or a "door knocker" information hanger from KUS as a reminder to book an appointment.
- 5) A final notice informing the customer of the requirement to book an appointment as well as outlining upcoming steps if their account remained in non-compliance.

A vast majority of accounts successfully booked appointments during this communications phase and required no further actions. Non-compliant accounts also received the following communications:

- 6) A registered letter providing information on a manual meter read fee, which is an additional charge added to accounts without an AMI meter.
- 7) Another phone call from the KUS call centre as a final attempt to book the appointment.
- 8) A registered "final notice" letter informing the customer their water service will be disconnected by the City if a meter upgrade is not completed.
- 9) A "door hanger" providing a date/time for the water service disconnect.

The manual meter read fee, added to offset the additional costs incurred to send meter readers into specific areas for small numbers of accounts, was initially set at \$50/month and generated approximately 50% compliance to book a meter installation.

Data from other municipalities had confirmed that water service disconnects were necessary to achieve project completion and drive final compliance. Approximately 80% of non-compliant accounts scheduled meter installations once the disconnect process started. Meter Shop staff completed sixty-three disconnects until November 8th to avoid any complications with winter conditions, resulting in 90% compliance from the affected accounts. The six accounts that remain disconnected are associated with vacant homes.

Next Steps

As a result of the success achieved by the compliance program, disconnects will resume in 2024 as follows:

- A revised mail out containing all necessary information to book an appointment will be sent to all non-complaint customers starting in April 2024.
- Two seasonal meter installers will be hired for 2024 at a cost of \$101,190 and one seasonal meter installer in 2025 at a cost of \$52,108 to supplement full time staff.
- "Door hanger" notices will be distributed on a ward-by-ward basis starting in May 2024.
- 100-125 installations will be targeted per month. Certified plumbers will complete installations requiring complex piping alterations or repairs under existing CGS standing offers.
- Disconnects will be completed as required to complete installations.

As the contract with KUS is complete, City staff will perform all future work.

If staff achieve the targeted installation rate, approximately 580 accounts will be compliant by the end of 2024 (82.6% of total non-compliant accounts). The remaining 122 accounts (17.4%) will then be addressed in 2025.

Beyond the compliance program, staff will use AMI data over the coming years to improve customer service, identify system issues, and provide critical information to the Water/Wastewater Condition Assessment and Analytics (CA&A) group. This group is responsible for coordinating a directing operational programs and capital projects to support the Water/Wastewater Master Plan and Asset Management Plan, and to reduce non-revenue water.

The 2024 work plan for the CA&A group contains several key projects and initiatives, including:

- Implementing a program for District Metered Areas (DMAs) to update water audit data for the City's distribution systems. DMAs will allow staff to calculate the difference between water supplied to an area and the water consumed by customers in that area (measured by AMI).
- Updating capital project planning to address areas with the highest water losses identified through water auditing processes.
- Selecting the best available leak detection technology to pair with AMI/DMA data to fix leaks causing water loss.
- Exploring the possibility to construct "digital twin" water systems where staff use AMI data to model water distribution systems using real time information.
- Identifying opportunities to utilize Power BI, CityWorks, and other enterprise software systems to identify issues with private water services and proactively reach out to customers.

Resources Cited

- 1. *Implementation of Automated Meter Infrastructure (AMI),* "Report dated June 12th, 2019, Presented to Council June 25th, 2019.
- 2. *"Automated Water Meter Reading Feasibility Study,"* Report dated April 17th, 2018, Presented to Council April 3rd, 2018.
- 3. "Advanced Meter Infrastructure (AMI) Project Update and Service Contract Approval," Presented to Council July 14th, 2021.
- 4. "Advanced Meter Infrastructure (AMI) Update and Approval of Greater Sudbury Utilities Service Agreements," Presented to Council March 22nd, 2022.

Advanced Meter Infrastructure (AMI) Project Close Out

April 2024

Finance & Administration Committee







2019-2027 Strategic Plan Priorities



Agenda

- Overview
- Project Finances
- Schedule
- Completion Rate
- Customer Portal
- Compliance Program
- Next Steps

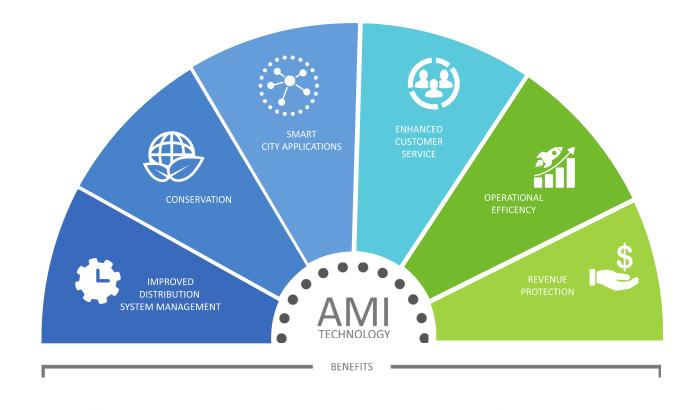




Overview

AMI project based on:

- Enhancing Customer Service
 - Proactive engagement
 - Facilitating customer portal
 - Reducing billing adjustments
- Increasing Operational Efficiency
 - Eliminating manual reads
 - Minimizing estimated reads
 - Prioritizing resources
- Protecting Water Revenue
 - Addressing stopped meters
 - Identifying potential tampering
 - Locating sources of non-revenue water



Sudbury,



Project Finances

- Original project budget approved in 2019.
- Additional contingency funds added in 2021 to compensate for effects of COVID-19 pandemic.

Contract or Itom	Spen	% Spant	
Contract or Item	Planned	Actual/Projected	% Spent
ISD19-18: Water Meter & Encoder Supply & Delivery	\$ 4,489,822.00	\$ 4,308,582.00	95.96 %
ISD19-02: AMI Technology Installation and Deployment	\$ 10,383,509.00	\$ 11,328,837.35	109.10 %
ISD19-03: Project Management Services for AMI	\$ 1,176,222.30	\$ 1,615,406.00	137.34 %
Contingency	\$ 1,639,968.18	\$ 422,944.34	25.79 %
Totals	\$ 17,689,521.48	\$ 17,675,819.69	99.92 %





Project Finances

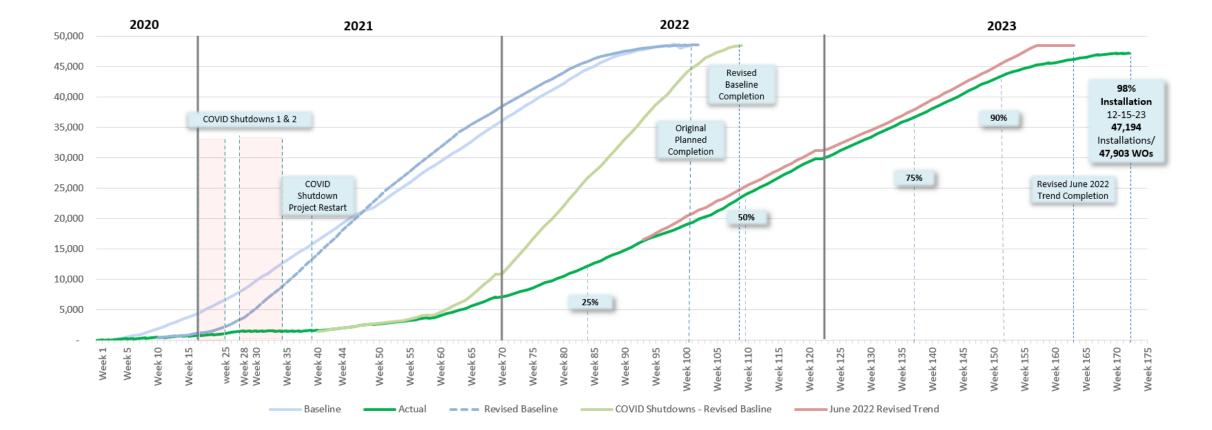
- Savings being achieved through water loss reductions, eliminating manual meter reads and billing efficiencies.
- Some savings targets will not be reached until system has been in full operation for several years.

Description	Estimated Savings	
Description	Full Operation	2024
Elimination of meter reading costs	\$ 360,000	\$ 268,000
Meter maintenance efficiencies	\$ 40,000	\$ 0
Efficiencies in customer service and billing	\$ 182,000	\$ 182,500
Reduction of Non-Revenue Water	\$ 428,000	\$ 311,000
Additional annual costs (data analyst, customer portal, radio license, etc.)	- \$ 326,000	- \$ 299,000
Annual Net Benefit:	\$684,000	\$ 462,500





Project Schedule







Completion Rate

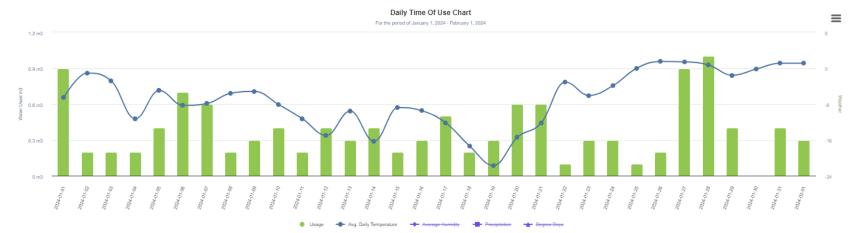
Description	Number of Accounts	Percentage of Accounts
Completed Meter Installations	47,195	98.5%
Non-Compliant Accounts	652	1.4%
Installations pending service repairs (CGS)	50	0.1%
Total Work Orders	47,897	100.0%

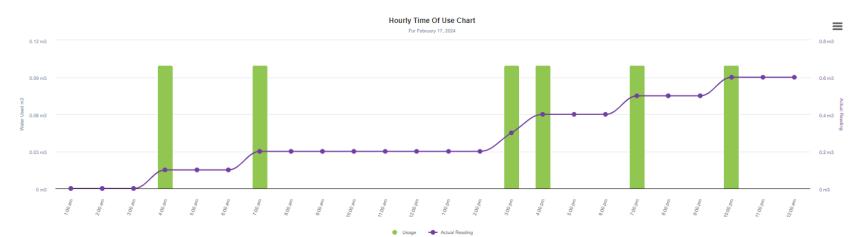
Municipality	Project Completion Rate	Notes
A	97.3%	Project impacted by COVID-19 Pandemic
В	97.5%	Project impacted by COVID-19 Pandemic
С	98.2%	Project impacted by COVID-19 Pandemic
D	98.8%	Completed before the COVID-19 Pandemic
City of Greater Sudbury	98.5%	Project impacted by COVID-19 Pandemic





Customer Portal





Sudbury,



Compliance Program

The communications plan for the project consisted of the following steps:

- 1. An initial booklet with information on the project.
- 2. A reminder letter to change their meter.
- 3. Phone calls from the KUS call centre to arrange for an appointment.
- 4. Canvasing and/or a "door knocker" information hanger from KUS as a reminder to book an appointment.
- 5. A final notice informing the customer of the requirement to book an appointment.

Non-compliant accounts also received the following communications:

- 6. A registered letter providing information on a manual meter read fee.
- 7. Another phone call from the KUS call centre as a final attempt to book the appointment.
- 8. A registered "final notice" letter.
- 9. A "door hanger" providing a date/time for the water service disconnect.





Compliance Program

- The program resulted in the following compliance levels:
 - Manual meter read fee: ~ 50%
 - Water service disconnection: ~ 80%
- 63 accounts were disconnected in 2024, with 6 remaining without service (vacant houses)
- Disconnects stopped from November May to avoid complications with frozen pipes.





Next Steps

Meter Installations

- A revised mail out will be sent to all non-complaint customers.
- Two seasonal meter installers will be hired in 2024 & 2025 at a cost of \$153,000 to supplement full time staff.
- "Door hanger" notices will be distributed on a ward-by-ward basis.
- Certified plumbers will complete complex installations.
- Disconnects will be completed as required to complete installations.
- Approximately 700 accounts still require AMI meters.
 - 100-125 installations will be targeted per month.
 - Approximately 120 installations to be completed in 2025.





Next Steps

- Water/Wastewater Condition Assessment & Analytics:
 - District Metered Areas (DMAs) program to update water audit data for the City's systems.
 - Update capital project planning to address areas with the highest identified water losses.
 - Select the best available leak detection technology to pair with AMI/DMA data to fix leaks causing water loss.
 - Explore the possibility to construct "digital twin" water systems where staff use AMI data to model water distribution systems using real time information.
 - Find opportunities to utilize Power BI, CityWorks, and other enterprise software systems to identify issues with private water services.









greatersudbury.ca



2024 Property Tax Policy

Presented To:	Finance and Administration Committee
Meeting Date:	April 23, 2024
Туре:	Managers' Reports
Prepared by:	Kyla Bell Taxation
Recommended by:	General Manager of Corporate Services

Report Summary

This report recommends tax policy choices that will be used in determining final tax bills for 2024.

Resolutions

Resolution 1:

THAT the City of Greater Sudbury approves property tax ratios as follows where the Residential class is set at 1.000000:

New Multi-Residential	1.000000
Multi-Residential	1.965000
Commercial	1.912000
Industrial	3.452729
Large Industrial	4.007861
Pipeline	2.179489
Farm	0.200000
Managed Forest	0.250000

AND THAT the necessary Tax Ratio by-law and Tax Rate by-law be prepared.

Resolution 2:

THAT the City of Greater Sudbury use capping and clawback tools as follows:

- a) Implement a 10% tax increase cap
- b) Implement a minimum annual increase of 10% of current value assessment level taxes for capped properties
- c) Move capped and clawed back properties within \$500 of current value assessment taxes directly to Current Value Assessment taxes
- d) Eliminate commercial and industrial properties that were at Current Value Assessment in 2023 from the capping exercise
- e) Eliminate commercial and industrial properties that crossed between capping and clawback in 2024 from the capping exercise

AND THAT the necessary by-law be prepared;

AND THAT the following clawback percentages, as calculated by the Online Property Tax Analysis (OPTA) System, be adopted by the City of Greater Sudbury:

Commercial33.3394%Industrial32.3023%

AND THAT the City of Greater Sudbury approves the recommendations as outlined in the report entitled "2024 Property Tax Policy", from the General Manager of Corporate Services, presented at the Finance and Administration Committee Meeting on April 23, 2024.

Relationship to the Strategic Plan, Health Impact Assessment and Climate Action Plans

This report refers to operational matters and has no direct connection to the Community Energy & Emissions Plan.

Financial Implications

There are no financial implications associated with this report. Council approved a budget for 2024 and the set of policy decisions which are addressed in this report determine the relative share of the net budget allocated to each property tax class (and certain commercial and industrial property owners who have experienced changes to their current value assessment).

Background

The purpose of this report is to establish the 2024 property tax ratios to determine final property tax bills. There are two decisions:

- a) Determine the property tax ratios applicable for 2024 tax bills
- b) Determine the approach for managing tax capping and clawback provisions

Property tax ratios determine how property tax revenue requirements, established when Council approved the 2024 Budget, will be allocated among property classes. Determining property tax ratios enables the production and issuance of final tax bills.

The recommendations in this report are consistent with property tax policy decisions adopted in prior years and reflect the established method for Area Rating, which assigns specific taxation requirements to specified parts of the city based on different service levels approved by Council.

Calculation of Property Taxes

Rules governing property assessment values in Ontario are complex. However, the ultimate purpose of property assessment values is straightforward – to determine how the City's tax levy is allocated to each property class.

Provincial regulations require decisions regarding tax policy options to be made prior to issuing final property tax bills, even if existing tax ratios (status quo) are being maintained.

Property tax calculations are based on information provided by the Municipal Property Assessment

Corporation (MPAC), under the authority of the Assessment Act and Municipal Act, 2001. MPAC is responsible for the classification and identification of property values for all individual properties in Ontario. Municipalities use MPAC data to assign property tax obligations to each property.

The City must establish tax rates through a by-law on an annual basis to raise the required revenue from property taxes planned in the budget. The municipal tax rates are based on assessed values, tax ratios and the annual tax-based operating budget. Tax rates are calculated as follows:

Property Tax Rate = Property Tax Levy X Tax Ratio for the Class

Weighted Assessment for All Classes

As described in the 2024 Budget approved by City Council, the City of Greater Sudbury will levy \$406 million in property taxation. This funds both municipal operations (\$356 M) and Greater Sudbury's four school boards (\$50 M).

Deciding Whether to Adjust Tax Ratios

Property tax policy differs from the annual budget process, although both the budget and the choices in this report affect the amount of tax payable by each tax class. It is useful to think of the budget process as determining the "size of the pie"; it establishes how much tax needs to be collected.

Property tax ratios, the subject of this report, determine "how the pie is sliced". Property tax ratios are used to calculate the tax rates. The tax rates are then used to calculate the specific amounts each property owner pays. Unlike the budget process, property tax policy decisions do not change the amount of money the City receives through taxation.

For 2024, the ability to adjust tax ratios is limited. Due to the COVID-19 pandemic, the Province postponed property reassessments across the province. Such reassessments usually occur every four years, but for now property assessments continue to reflect 2020 values.

In Greater Sudbury, the Industrial tax ratio is currently above the provincial threshold limit of 2.63. This means only 50% of the levy increase can be applied to industrial properties, resulting in approximately \$512,500 in budgeted tax revenue allocated to all other classes. The effect of such requirements is that some property tax classes could have a municipal tax increase that is marginally higher than the 5.9% (residential 6.0%) increase Council approved in December 2023. If Council wanted to move the Industrial tax ratio so that it was at the provincial threshold, this would further shift taxation requirements to other property tax classes of approximately \$7.0 million. This amount of taxation would be removed from the Industrial and Large Industrial classes and the burden put on all other classes. Staff do not recommend this change.

(Remainder of the page intentionally left blank)

The recommended tax ratios are:

Table 1: Proposed 2024 Tax Ratios

	2024 Proposed	2023 Approved
Residential	1.000000	1.000000
New Multi-Residential	1.000000	1.000000
Multi-Residential	1.965000	1.965000
Commercial	1.912000	1.912000
Industrial	3.452729	3.536525
Large Industrial	4.007861	4.105129
Pipelines	2.179489	2.179489
Farm	0.200000	0.200000
Managed Forest	0.250000	0.250000

If approved, the tax rates can be generated, and the billing process can proceed. See Appendix 'A' for Tax Rates.

Residential Property Tax Distribution

This next chart reflects the tax impact in the residential class (municipal and education) of the approved tax rates.

Table 2: Typical Property Tax Changes For Residential Properties

Tax Change	# Properties
0 - \$100	5,657
\$100 - \$200	23,484
> \$200	29,165
Total	58,306

There are 29,141 (50%) of the total 58,306 residential properties that will experience an increase of less than \$200 on their 2024 property tax bill. The average increase for all residential properties would be \$225, but this figure will vary depending on area of the City and the valuation of the dwelling.

Impact of Provincially Regulated Education Tax Rates

For 2024, the Ministry of Finance regulated the business class education tax rate at 0.88% consistent with 2023. Education tax rates for the residential and multi-residential classes remained at 0.153%.

Education Tax Rates					
2023 2023 % cha					
Residential, Multi-Residential	0.153%	0.153%	-		
Commercial, Industrial, Pipeline	0.88%	0.88%	-		

Tax Change by Property Class

Council will recall the 2024 approved budget anticipated a 5.9% property tax increase to support planned service levels. It is important to remember the corporation's planned taxation revenues will increase in accordance with the amounts determined in the 2024 Budget. Based on the property tax ratios recommended here, excluding the effects of area rating, the following tax changes for specific property types would be as follows:

Table 4: Tax Change by Property Class

	Residential	Commercial	Industrial
Municipal Tax Increase	6.0%	6.1%	4.0%
Education Impact	-0.6%	-1.4%	-0.6%
Final Tax Impact	5.4%	4.7%	3.4%

As this chart illustrates, the final tax impacts for other property classes result from the 50% levy cap in the Industrial class shifting taxation to the other classes. The education tax rates have remained the same from 2023 to 2024 so when they are applied to the larger tax levy for 2024 they have the impact of reducing the overall 2024 tax change in each class.

Area Rating

Area rating is a policy choice that municipalities can make to recognize that some municipal services are provided at different levels across a community, so property taxes are adjusted to recognize this. In Greater Sudbury, area rates exist for Fire and Transit Services.

The major variations in taxes levied in the four different service areas are predominately affected by the fire area rate. This changes taxes payable for a property depending on whether it is primarily served by career firefighters, a mix of career and volunteer firefighters (a "composite" service level), or primarily by volunteer firefighters.

This policy was incorporated into the calculation of recommended tax rates, inclusive of education. The following is the effective dollar impact for the residential class for a home with a 2016 assessed value of \$230,000:

(Remainder of the page intentionally left blank)

Table 5: Representative Effects of Area Rating on 2024 Property Taxes

	Career / Urban	Composite/ Commuter	Volunteer/ Commute	Volunteer
Municipal Portion – 2023	\$3,442	\$3,307	\$3,124	\$2,991
Education Portion - 2023	352	352	352	352
Total Taxation - 2023	\$3,794	\$3,659	\$3,476	\$3,343
Municipal Portion - 2024	\$3,656	\$3,489	\$3,306	\$3,168
Education Portion - 2024	352	352	352	352
Total Taxation - 2024	\$4,008	\$3,841	\$3,658	\$3,520
Dollar Change - Total Taxation	214	182	182	177
Percentage Change - Total Taxation	5.6%	5.0%	5.2%	5.3%

Tax Capping and Clawback Provisions

As a result of provincial legislation, there are limits to tax increases that can be applied to business properties. This is known as "tax capping". Generally, this involves shifting the tax burden among properties within the affected property tax class. In the City of Greater Sudbury, this affects very few properties.

The clawback is a percentage that properties within a specific property class that are experiencing a tax decease must forgo to support the properties within the same class that are experiencing an increase. In Greater Sudbury, this currently only affects Commercial and Industrial properties.

Consistent with previous years' Tax Policies, the following tools are being recommended for approval:

- 1. <u>Implement a 10% tax increase cap</u> this means that properties in the commercial and industrial classes, that were previously in the capping/clawback exercise, will continue to see property tax increases limited to 10% of the preceding year's annualized taxes, plus a portion of the Council's approved levy increase.
- Implement a minimum annual increase of 10% of CVA level taxes for capped properties this means that properties in the commercial and industrial classes, that were previously in the capping/clawback exercise, will continue to see property tax increases limited to 10% of the preceding year's CVA taxes, plus a portion of the Council's approved levy increase.
- 3. Move capped and clawed back properties within \$500 of CVA taxes directly to CVA taxes.
- 4. Eliminate commercial and industrial properties that were at Current Value Assessment in 2023 from the capping exercise.
- 5. Eliminate commercial and industrial properties that crossed between capping and clawback in 2024 from the capping exercise.

The following table describes the effects of these changes. Overall, capping and clawback policies apply to 56 properties, while 3,008 properties will see their taxes reflect their full current value assessment.

	Commercial	Industrial	Total
Clawback %	33.3394%	32.3023%	
Clawback \$	\$19,410	\$99,272	\$118,682
Shortfall \$	\$0	\$0	\$0
# of Capped Properties	3	34	37
# of Clawback Decreasing Properties	8	11	19
# of CVA Tax Properties	2,642	366	3,008
Total # in Class	2,653	411	3,064

The use of all tax policy tools available is recommended to set the clawback percentage at:

Commercial	33.3394%
Industrial	32.3023%

By approving these clawback percentages, it ensures that properties seeing a tax decrease will fund a portion of taxes payable by properties seeing a tax increase of more than 10%.

Summary

The effect of the recommendations in this report produces a 5.4% increase in residential property taxes (municipal and education) for 2024 compared to 2023 levels, while Commercial and Industrial properties will pay relatively less due to the Business Education tax rate remaining consistent. Actual changes in taxes payable for each property will be determined by its assessed value, type of dwelling and its location within the City.

Approving these recommendations will result in timely production of final tax bills. Refer to Appendix "A" for Tax Rates and Appendix "B" for a property taxation comparison with other municipalities in Ontario, as reflected in the BMA Study.

Resources Cited

2023 Property Tax Policy - <u>https://pub-</u> greatersudbury.escribemeetings.com/filestream.ashx?DocumentId=49665

2024 Tax Policy Report - Appendix A

City of Greater Sudbury 2024 Final Tax Rates for all Municipal Purposes

(all figures in the form of %'s)

			Fire Rate		Transporta	tion Rate	Career/Urban	Composite/	Volunteer/	Volunteer
Property Description	General	Career	Composite	Volunteer	Urban	Commuter	Area	Commuter Area	Commuter Area	Area
Residential/New Multi-Res	1.257216	0.203580	0.199970	0.120233	0.128746	0.059873	1.589542	1.517059	1.437322	1.377449
Multiple Residential	2.470429	0.400035	0.392941	0.236258	0.252986	0.117650	3.123450	2.981020	2.824337	2.706687
Commercial Occupied	2.403797	0.389245	0.382343	0.229886	0.246162	0.114477	3.039204	2.900617	2.748160	2.633683
Commercial Excess Land	2.403797	0.389245	0.382343	0.229886	0.246162	0.114477	3.039204	2.900617	2.748160	2.633683
Commercial Vacant Land	2.403797	0.389245	0.382343	0.229886	0.246162	0.114477	3.039204	2.900617	2.748160	2.633683
Industrial Occupied	4.259119	0.702907	0.690442	0.415132	0.444525	0.206725	5.406551	5.156286	4.880976	4.674251
Industrial Excess Land	4.259119	0.702907	0.690442	0.415132	0.444525	0.206725	5.406551	5.156286	4.880976	4.674251
Industrial Vacant Land	4.259119	0.702907	0.690442	0.415132	0.444525	0.206725	5.406551	5.156286	4.880976	4.674251
Large Industrial Occupied	4.943903	0.815920	0.801452	0.481877	0.515996	0.239963	6.275819	5.985318	5.665743	5.425780
Large Industrial Excess Lan	4.943903	0.815920	0.801452	0.481877	0.515996	0.239963	6.275819	5.985318	5.665743	5.425780
Pipelines	2.740088	0.443700	0.435832	0.262046	0.280601	0.130493	3.464389	3.306413	3.132627	3.002134
Farm	0.251443	0.040716	0.039994	0.024046	0.025749	0.011975	0.317908	0.303412	0.287464	0.275489
Managed Forests	0.314304	0.050895	0.049993	0.030058	0.032187	0.014968	0.397386	0.379265	0.359330	0.344362

Fire Area Rate

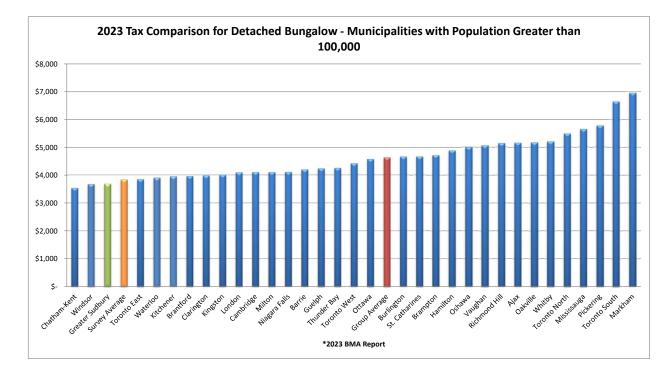
Career - this rate is applied to properties in the former City of Sudbury Composite - this rate is applied to the properties in the former City of Valley East Volunteer - this rate is applied to all other areas of the City of Greater Sudbury

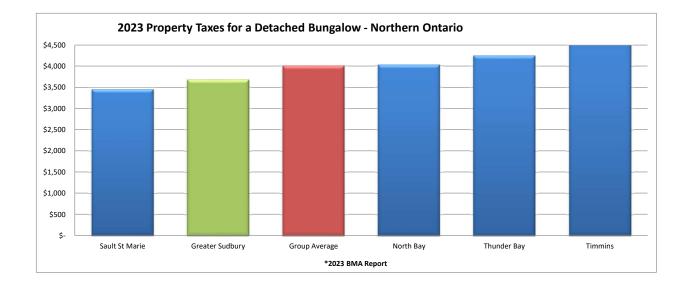
Transportation Rate

Urban - this rate applies to properties in the former City of Sudbury

Commuter Rate - this rate applies to all other areas of the City of Greater Sudbury with the exception of the formerly Unorganized areas No Rate - applies to formerly Unorganized areas

Appendix B - BMA Study







Presented To:	Finance and Administration Committee
Meeting Date:	April 23, 2024
Туре:	Correspondence for Information Only
Prepared by:	Kari Bertrand Purchasing
Recommended by:	General Manager of Corporate Services

2023 Contract Award Report

Report Summary

This report provides information regarding Contract Awards valued at \$250,000 or greater awarded from January 1, 2023 to December 31, 2023, including previously omitted Contract Awards from past reporting periods.

Relationship to the Strategic Plan, Health Impact Assessment and Community Energy & Emissions Plan (CEEP)

This report supports Council's Strategic Initiative to Demonstrate Innovation and Cost-Effective Service Delivery. It specifically continues the evolution of business planning, financial and accountability reporting systems to support effective communication with taxpayers about the City's service efforts and accomplishments. This report does not have any relationship to the CEEP goals.

Financial Implications

Sufficient funding exists within the previous approved budgets in accordance with the Operating and Capital Budget Policies at that time. Council approved policies for the Operating and Capital Budgets enable staff to reallocate operating budget dollars or obtain funding from the respective Holding Account Reserve (for Capital only) to award tenders when the tendered amount exceeds the budgeted amount. The budget amount is an estimate whereas the tendered amount is the actual cost received by the City through a competitive tender process from the marketplace.

Background

As required by the City of Greater Sudbury's Purchasing By-Law (PBL), Section 8(2),

The Agent shall provide a Contract Award Report to Council listing all Contract Awards and Revenue Generating Contracts with a Total Acquisition Cost or revenue of \$250,000 or greater. This includes Contract Awards resulting from Bid Solicitations, Non-Competitive Purchases, purchases from Standing Offers, cooperative purchases, and Emergency purchases.

Description of Appendices

- > APPENDIX A Contract Awards \geq \$250,000
- > APPENDIX B Amendments to Previous Reporting Periods

EXPLANATION AND LEGEND FOR APPENDICIES:

Procurement Method and Process Summary:

Contract Awards are agreements the city has entered into pursuant to a procurement process that utilized the following procurement methods in accordance with the PBL:

- Formal Open-Competitive Methods (Bid Solicitations):
 - Request for Tender (RFT): Procurement method utilized for contracts where the City specifies the requirements, and the lowest compliant Bidder is Awarded the Contract. All Bid prices exclude applicable taxes.
 - Request for Proposal (RFP): Where a Request for Proposal is used, the Award is to the highest scored Proposal based on Best Value, which is defined as the optimal balance of performance and cost determined in accordance with pre-defined evaluation criteria.
- Non-Competitive Purchase:
 - o Emergency
 - o Single Source
 - Sole Source
 - o Other:
 - Informal Quotation Procedure in lieu of an open-competitive process due to urgency or market conditions
 - Contracts extended beyond the original Contract Term \$100,000 or greater due to unforeseen circumstances
 - Contract \$100,000 or greater due to unforeseen circumstances
- Cooperative Contracts through <u>approved Buying Groups.</u>
- Contract Award from established Standing Offer Arrangement*.

*Note that Standing Offer Arrangements are not considered Contracts until the City commits to a purchase; therefore, reporting on Standing Offer Arrangements are not included in the Contract Award Report, but information on such Standing Offer Arrangements can be found on bids&tenders if a Request for Standing Offer was used to establish the Standing Offer Arrangement.

Contract Details:

- Award Date: Date the Contract was executed.
- Contract Value (excludes applicable taxes):
 - Initial: Represents the Contract value for the initial Contract Term of a Multi-Year Contract.
 - **Potential:** Represents the potential value of a Multi-Year Contract that included an estimated value of all allowable Contract extensions.
- Estimated TAC:

- Identifies the Total Acquisition Cost (potential value of the entire contract, including option years) and is used to:
 - Determine applicable By-Law and Trade Agreement requirements for open-competitive procurements.
 - This information will only be included where the Contract Award was the result of an opencompetitive procurement process.
- **Budget:** The amount included identifies the available budget for the Contract and differentiates between operating and capital. Operating budget amounts represent the current year amount. The amount of budget available will not be included if the awarded Contract is funded by a program budget that is used for multiple contracts/purchases. All Contract Awards comply with the respective budget policy and Purchasing By-law.
- **Contract Term:** Indicates if the Contract term ends upon completion (One-time) or if it is a Multi-Year Contract.
- **Published Contract Award Details:** Link to the published Contract Award details posted on bids&tenders if the Contract Award was a result of an open-competitive procurement process or if required by applicable Trade Agreements.

APPENDIX A –Contract Awards > \$250,000 Report Period: January 1 to December 31, 2023

Contract Number/ Description/Awarded Supplier(s)/Award Date Procurement Method: RFP Contract & Budget Details Compsych Procurement Method: RFP Contract Value: Initial: \$263,520 Awarde Supplier: 1. ComPsych (89 Points) Budget (Operating): \$90,000 Award Date: 3. Inkbiot Technologies Inc. (70 Points) Budget (Operating): \$90,000 Zerstein Procurement Method: Non-competitive (Single Source) Estimated TAC: \$270,000 Zerstein Procurement Method: Non-competitive (Single Source) Estimated TAC: \$270,000 Zerstein Procurement Method: Non-competitive (Single Source) Estimated TAC: \$270,000 Street Sweeper Awarded Supplier: Urgent requirement due to insourcing of service due to market conditions and 2023 Bids exceeding Council Approved Budgets. Contract Value: \$431,878 Street Sweeper Life of Side Sceeding Council Approved Budgets. Contract Term: One-lime Awardd Date: January 28, 2023 CFTA Article 19,12: 1. (d) if strictly necessary, and for reasons of urgency brought about by events unforeseeable by the procuring entry, the goods or services could not be obtained in time using open tendering. Contract Value: \$1,368,158 Street Sweeper Award Date: S.RV. Anderson Associates Ltd. (72 Points) Budget (Capital): Within approved project budget. Award Date: <td< th=""><th>report offed called y r to 2000</th><th></th><th></th></td<>	report offed called y r to 2000		
CP522-24 Employee Assistance Program Service Procurement Method: RFP Contract Value: Initial: \$263,520 Awarded Supplier: ComPsych 1. ComPsych (89 Points) Budget (Operating): \$90,000 2. Canada Life (85 Points) 2. Canada Life (85 Points) Budget (Operating): \$90,000 Award Date: January 1, 2023 3. Inkblot Technologies Inc. (70 Points) Budget (Operating): \$90,000 CP523-105 Procurement Method: Non-competitive (Single Source) Estimated TAC: \$270,000 Street Sweeper Procurement Method: Non-competitive (Single Source) Contract Value: \$431,878 Awarded Supplier: Cubex Ltd. Urgent requirement due to insourcing of service due to market conditions and 2023 Bids exceeding Council Approved Budgets. Contract Value: \$431,878 January 28, 2023 CFTA Article 513/CETA Article 19.12: 1. (a) if strictly necessary, and for reasons of urgency brought about by events unforeseable by the procuring entity, the goods or services could not be obtained in time using open tendering. Contract Value: \$1,368,158 ISD22-156 Procurement Method: RFP Contract Value: \$1,368,158 Consultation for College Street Underpass Improvements and St. Anne Road Extension RFP Results: 1. AECOM Canada Ltd. (82 Points) 2. R.V. Anderson Associates Ltd. (79 Points) 3. EXP Services linc. (77 Points) Estimated TAC: \$1,700,000 Awardd Supplier: AECOM Canada Ltd. S. EXP Services linc. (77 Points)	Number/ Description/Awarded	Procurement Method and Results or Explanation	Contract & Budget Details
Service RFP Results: Potential: \$439,200 Awarded Supplier: ComPsych 1. ComPsych (89 Points) 2. Canada Life (85 Points) 3. Inkblot Technologies Inc. (70 Points) Budget (Operating): \$90,000 Award Date: January 1, 2023 3. Inkblot Technologies Inc. (70 Points) Estimated TAC: \$270,000 CP\$23-105 Street Sweeper Procurement Method: Non-competitive (Single Source) Contract Term: Multi-Year (three-year initial term, plus two, one-year extension options) Awarded Supplier: Cubex Lid. Urgent requirement due to insourcing of service due to market conditions and 2023 Bids exceeding Council Approved Budgets. Contract Value: \$431,878 Award Date: January 28, 2023 CFTA Article 513/CETA Article 19,12: 1. (d) if strictly necessary, and for reasons of urgency brought about by events unforesseeable by the procuring entity, the goods or services could not be obtained in time using open tendering. Contract Value: \$1,368,158 ISD22-156 Consultation for College Street Underpass Improvements and St. Anne Road Extension RFP Results: 1. AECOM Canada Ltd. (82 Points) 3. EXP Services Inc. (77 Points) Contract Value: \$1,368,158 Award Date: Underpass Improvements and St. AccOM Canada Ltd. (82 Points) 3. EXP Services Inc. (77 Points) Estimated TAC: \$1,700,000 Award Date: Underpass Improvements and St. Award Date: S. EXP Services Inc. (77 Points) Estimated TAC: \$1,700,000 Award Date: S. EXP Services Inc. (77 Points) S. EXP Services Inc. (77 Points) Estimated TAC: \$1,700,000		Procurement Method: RFP	Contract Value:
Awarded Supplier: ComPsych Award Date: January 1, 20231. ComPsych (89 Points) 2. Canada Life (85 Points) 3. Inkbiot Technologies Inc. (70 Points)Budget (Operating): \$90,000Award Date: January 1, 20232. Canada Life (85 Points) 3. Inkbiot Technologies Inc. (70 Points)Estimated TAC: \$270,000Contract Term: Multi-Year (three-year initial term, plus two, one-year extension options)Published Contract Award DetailsCPS23-105 Street Sweeper Awarded Supplier: Cubex Ltd.Procurement Method: Non-competitive (Single Source)Contract Value: \$431,878Lugent requirement due to insourcing of service due to market conditions and 2023 Bids exceeding Council Approved Budgets. January 28, 2023CFTA Article 513/CETA Article 19.12: 1. (d) if strictly necessary, and for reasons of urgency brought about by events unforesseable by the procuring entity, the goods or services could not be obtained in time using open tendering.Contract Value: \$1,368,158ISD22-156 Consultation for College Street Underpass Improvements and S1: Anne Read Extension Anne Read ExtensionProcurement Method: RFP RFP Results: 1. AECOM Canada Ltd. (82 Points) 2. R.V. Anderson Associates Ltd. (79 Points) 3. EXP Services Inc. (77 Points)Contract Value: \$1,368,158Award Date: Undergass Improvements and S1: Award Date:. Accoment Method: RFP RFP Results: 1. AECOM Canada Ltd. (82 Points) 2. R.V. Anderson Associates Ltd. (79 Points) 3. EXP Services Inc. (70 Points) 3. EXP Services Inc. (70 Points)Estimated TAC: \$1,700,000 Contract Term: One-timeAward Date:Starter Term: Published Contract Award DetailsStarter Term: DonetimeAward Date:Starter	Employee Assistance Program		Initial: \$263,520
ComPsych2. Canada Life (85 Points) 3. Inkblot Technologies Inc. (70 Points)Estimated TAC: \$270,000Award Date: January 1, 20233. Inkblot Technologies Inc. (70 Points)Estimated TAC: \$270,000Contract Term: Multi-Year (Intree-year initial term, plus two, one-year extension options)Published Contract Award DetailsCP\$23-105 Street Sweeper Awarded Supplier: Cubex Ltd.Procurement Method: Non-competitive (Single Source)Contract Value: \$431,878Awarded Supplier: Cubex Ltd.Urgent requirement due to insourcing of service due to market conditions and 2023 Bids exceeding Council Approved Budgets.Contract Term: One-time Published Contract Award DetailsAward Date: January 28, 2023CFTA Article 513/CETA Article 19.12: 1. (d) if strictly necessary, and for reasons of urgency brought about by events unforeseeable by the procuring entity, the goods or services could not be obtained in time using open tendering.Contract Value: \$1,368,158ISD22-156 Consultation for College Street Underpass Improvements and St. Ame Road Extension A ECOM Canada Ltd. (82 Points) 3. EXP Services Inc. (77 Points)Contract Value: \$1,368,158Budget (Capital): Within approved project budget. A Estimated TAC: \$1,700,000Estimated TAC: \$1,700,000Award Date: Underpass Improvements And Ltd.2. R.V. Andreson Associates Ltd. (78 Points) 3. EXP Services Inc. (77 Points)Estimated TAC: \$1,700,000Award Date:D. Abcode Ltd.Published Contract Award DetailsAward Date:Published Contract Award Details	Service	RFP Results:	Potential: \$439,200
Award Date: 3. Inkblot Technologies Inc. (70 Points) Estimated TAC: \$270,000 Award Date: S. Inkblot Technologies Inc. (70 Points) Contract Term: Multi-Year (three-year initial term, plus two, one-year extension options) CPS23-105 Procurement Method: Non-competitive (Single Source) Contract Value: \$431,878 Street Sweeper Explanation: Budget (Capital): Within approved project budget. Awarded Supplier: Cubex Ltd. Urgent requirement due to insourcing of service due to market conditions and 2023 Bids exceeding Council Approved Budgets. Contract Term: One-time Award Date: January 28, 2023 CFTA Article 513/CETA Article 19.12: 1. (d) if strictly necessary, and for reasons of urgency brought about by events unforeseeable by the procuring entity, the goods or services could not be obtained in time using open tendering. Contract Value: \$1,368,158 ISD22-156 Consultation for College Street Underpass Improvements and St. AceCOM Canada Ltd. Procurement Method: RFP Contract Value: \$1,368,158 Award Date: . AECOM Canada Ltd. (#2 Points) 3. EXP Services Inc. (77 Points) Budget (Capital): Within approved project budget. Award Date: . AECOM Canada Ltd. (#2 Points) 3. EXP Services Inc. (77 Points) Contract Value: \$1,368,158 Budget (Capital): Within approved project budget. Estimated TAC: \$1,700,000 Contract Term: One-ti			Budget (Operating): \$90,000
January 1, 2023 Contract Term: Multi-Year (three-year initial term, plus two, one-year extension options) CPS23-105 Street Sweeper Procurement Method: Non-competitive (Single Source) Published Contract Award Details Awarded Supplier: Cubex Ltd. Urgent requirement due to insourcing of service due to market conditions and 2023 Bids exceeding Council Approved Budgets. Contract Term: One-time Award Date: January 28, 2023 CFTA Article 513/CETA Article 19.12: 1. (d) if strictly necessary, and for reasons of urgency brought about by events unforeseeable by the procuring entity, the goods or services could not be obtained in time using open tendering. Contract Value: \$1,368,158 ISD22-156 Consultation for College Street Underpass Improvements and St. Anne Road Extension Procurement Method: RFP Contract Value: \$1,368,158 Awarded Supplier: Awarded Supplier: AECOM Canada Ltd. (82 Points) Procurement Method: RFP Contract Value: \$1,368,158 Budget (Capital): Within approved project budget. 1. AECOM Canada Ltd. (82 Points) 3. EXP Services Inc. (77 Points) Estimated TAC: \$1,700,000 Award Date: 2. R.V. Anderson Associates Ltd. (79 Points) Estimated TAC: \$1,700,000			Estimated TAC: \$270,000
Multi-Year (three-year initial term, plus two, one-year extension options) Multi-Year (three-year initial term, plus two, one-year extension options) Published Contract Award Details Procurement Method: Non-competitive (Single Source) Contract Value: \$431,878 Street Sweeper Explanation: Budget (Capital): Within approved project budget. Awarded Supplier: Urgent requirement due to insourcing of service due to market conditions and 2023 Bids exceeding Council Approved Budgets. Contract Term: One-time Award Date: Urgent requirement due to be obtained in time using open tendering. Centract Award Details January 28, 2023 CFTA Article 513/CETA Article 19.12: 1. (d) if strictly necessary, and for reasons of urgency brought about by events unforeseeable by the procuring entity, the goods or services could not be obtained in time using open tendering. Contract Value: \$1,368,158 ISD22-156 Procurement Method: RFP Contract Value: \$1,368,158 Consultation for College Street ne Road Extension AECOM Canada Ltd. (82 Points) Awarded Supplier: AECOM Canada Ltd. (82 Points) Estimated TAC: \$1,700,000 Award Date: Published Contract Award Details Contract Term: One-time			Contract Torm:
CPS23-105 Street SweeperProcurement Method: Non-competitive (Single Source)Contract Value: \$431,878Awarded Supplier: Cubex Ltd.Ltd.Ltd.Budget (Capital): Within approved project budget.Award Date: January 28, 2023CFTA Article 513/CETA Article 19.12: 1. (d) if strictly necessary, and for reasons of urgency brought about by events unforeseeable by the procuring entity, the goods or services could not be obtained in time using open tendering.Contract Value: \$1,368,158ISD22-156 Consultation for College Street Underpass Improvements and St. Awarded Supplier: AECOM Canada Ltd.Procurement Method: RFP RFP Results:Contract Value: \$1,368,158Awarded Supplier: AECOM Canada Ltd.1. AECOM Canada Ltd. (82 Points) 3. EXP Services Inc. (77 Points)Estimated TAC: \$1,700,000Award Date:2. R.V. Anderson Associates Ltd. (79 Points) 3. EXP Services Inc. (77 Points)Published Contract Award Details	January 1, 2023		Multi-Year (three-year initial term, plus two, one-year
Street Sweeper Explanation: Budget (Capital): Within approved project budget. Awarded Supplier: Urgent requirement due to insourcing of service due to market conditions and 2023 Bids exceeding Council Approved Budgets. Contract Term: One-time Award Date: January 28, 2023 CFTA Article 513/CETA Article 19.12: Contract Term: One-time 1. (d) if strictly necessary, and for reasons of urgency brought about by events unforeseeable by the procuring entity, the goods or services could not be obtained in time using open tendering. Contract Value: \$1,368,158 ISD22-156 Procurement Method: RFP Contract Value: \$1,368,158 Consultation for College Street RFP Results: Budget (Capital): Within approved project budget. 1. AECOM Canada Ltd. (82 Points) 2. R.V. Anderson Associates Ltd. (79 Points) Estimated TAC: \$1,700,000 Awarded Supplier: 3. EXP Services Inc. (77 Points) Estimated TAC: \$1,700,000 Award Date: Published Contract Award Details			Published Contract Award Details
Street SweeperExplanation:Budget (Capital): Within approved project budget.Awarded Supplier: Cubex Ltd.Urgent requirement due to insourcing of service due to market conditions and 2023 Bids exceeding Council Approved Budgets.Contract Term: One-timeAward Date: January 28, 2023CFTA Article 513/CETA Article 19.12: 	CPS23-105	Procurement Method: Non-competitive (Single Source)	Contract Value: \$431,878
Awarded Supplier: Urgent requirement due to insourcing of service due to market conditions and 2023 Bids exceeding Council Approved Budgets. Contract Term: One-time Award Date: January 28, 2023 CFTA Article 513/CETA Article 19.12: 1. (d) if strictly necessary, and for reasons of urgency brought about by events unforeseeable by the procuring entity, the goods or services could not be obtained in time using open tendering. Contract Value: \$1,368,158 ISD22-156 Procurement Method: RFP Contract Value: \$1,368,158 Underpass Improvements and St. Anne Road Extension RFP Results: Budget (Capital): Within approved project budget. Awarded Supplier: 2. R.V. Anderson Associates Ltd. (79 Points) Estimated TAC: \$1,700,000 Award Date: Published Contract Award Details	Street Sweeper		
Cubex Ltd. Urgent requirement due to insourcing of service due to market conditions and 2023 Bids exceeding Council Approved Budgets. Contract Term: One-time Award Date: CFTA Article 513/CETA Article 19.12: CFTA Article 513/CETA Article 19.12: Published Contract Award Details January 28, 2023 Procurement Method: RFP Contract Value: \$1,368,158 ISD22-156 Procurement Method: RFP Contract Value: \$1,368,158 Consultation for College Street RFP Results: Budget (Capital): Within approved project budget. Awarded Supplier: 2. R.V. Anderson Associates Ltd. (79 Points) Estimated TAC: \$1,700,000 Award Date: Published Contract Award Details	-	Explanation:	Budget (Capital): Within approved project budget.
Award Date: January 28, 2023conditions and 2023 Bids exceeding Council Approved Budgets. CFTA Article 513/CETA Article 19.12: 1. (d) if strictly necessary, and for reasons of urgency brought about by events unforeseeable by the procuring entity, the goods or services could not be obtained in time using open tendering.Published Contract Award DetailsISD22-156 Consultation for College Street Underpass Improvements and St. Anne Road ExtensionProcurement Method: RFPContract Value: \$1,368,158Awarded Supplier: AECOM Canada Ltd.1. AECOM Canada Ltd. (82 Points) 2. R.V. Anderson Associates Ltd. (79 Points)Budget (Capital): Within approved project budget.Awarded Supplier: AecoM Canada Ltd.3. EXP Services Inc. (77 Points)Estimated TAC: \$1,700,000Award Date:Published Contract Award Details	Awarded Supplier:		
Award Date: Published Contract Award Details January 28, 2023 CFTA Article 513/CETA Article 19.12: 1. (d) if strictly necessary, and for reasons of urgency brought about by events unforeseeable by the procuring entity, the goods or services could not be obtained in time using open tendering. Published Contract Award Details ISD22-156 Procurement Method: RFP Contract Value: \$1,368,158 Consultation for College Street RFP Results: Budget (Capital): Within approved project budget. Anne Road Extension 1. AECOM Canada Ltd. (82 Points) Estimated TAC: \$1,700,000 Awarded Supplier: 2. R.V. Anderson Associates Ltd. (79 Points) Contract Term: One-time Award Date: Published Contract Award Details Published Contract Award Details	Cubex Ltd.	Urgent requirement due to insourcing of service due to market	Contract Term: One-time
January 28, 2023CFTA Article 513/CETA Article 19.12: 1. (d) if strictly necessary, and for reasons of urgency brought about by events unforeseeable by the procuring entity, the goods or services could not be obtained in time using open tendering.Contract Value: \$1,368,158ISD22-156 Consultation for College Street Underpass Improvements and St. Anne Road ExtensionProcurement Method: RFPContract Value: \$1,368,158Awarded Supplier: AECOM Canada Ltd.1. AECOM Canada Ltd. (82 Points) 3. EXP Services Inc. (77 Points)Budget (Capital): Within approved project budget.Award Date:Published Contract Award Details		conditions and 2023 Bids exceeding Council Approved Budgets.	
ISD22-156 Consultation for College Street Underpass Improvements and St. Anne Road ExtensionProcurement Method: RFPContract Value: \$1,368,158ISD22-156 Consultation for College Street Underpass Improvements and St. Anne Road ExtensionProcurement Method: RFPEstimated TAC: \$1,700,000Awarded Supplier: AECOM Canada Ltd.2. R.V. Anderson Associates Ltd. (79 Points) 3. EXP Services Inc. (77 Points)Estimated TAC: \$1,700,000Award Date:Prouve Interviewent In			Published Contract Award Details
about by events unforeseeable by the procuring entity, the goods or services could not be obtained in time using open tendering.Contract Value: \$1,368,158ISD22-156 Consultation for College Street Underpass Improvements and St. Anne Road ExtensionProcurement Method: RFPContract Value: \$1,368,158RFP Results: 1. AECOM Canada Ltd. (82 Points) 2. R.V. Anderson Associates Ltd. (79 Points) 3. EXP Services Inc. (77 Points)Budget (Capital): Within approved project budget.Award Date:2. R.V. Anderson Associates Ltd. (79 Points) 3. EXP Services Inc. (77 Points)Estimated TAC: \$1,700,000Award Date:Published Contract Award Details	January 28, 2023		
goods or services could not be obtained in time using open tendering. ISD22-156 Procurement Method: RFP Contract Value: \$1,368,158 Consultation for College Street RFP Results: Budget (Capital): Within approved project budget. I. AECOM Canada Ltd. (82 Points) Estimated TAC: \$1,700,000 Awarded Supplier: 2. R.V. Anderson Associates Ltd. (79 Points) Estimated TAC: \$1,700,000 AECOM Canada Ltd. 3. EXP Services Inc. (77 Points) Contract Term: One-time Award Date: Published Contract Award Details			
ISD22-156 Procurement Method: RFP Contract Value: \$1,368,158 Consultation for College Street RFP Results: Budget (Capital): Within approved project budget. Underpass Improvements and St. RFP Results: Budget (Capital): Within approved project budget. Anne Road Extension 1. AECOM Canada Ltd. (82 Points) Estimated TAC: \$1,700,000 Awarded Supplier: 2. R.V. Anderson Associates Ltd. (79 Points) Contract Term: One-time Award Date: Published Contract Award Details			
Consultation for College Street Underpass Improvements and St. Anne Road ExtensionRFP Results:Budget (Capital): Within approved project budget.Anne Road Extension1. AECOM Canada Ltd. (82 Points) 2. R.V. Anderson Associates Ltd. (79 Points) 3. EXP Services Inc. (77 Points)Estimated TAC: \$1,700,000Award Date:Contract Term: One-timeAward Date:Published Contract Award Details			
Consultation for College Street Underpass Improvements and St. Anne Road ExtensionRFP Results:Budget (Capital): Within approved project budget.Anne Road Extension1. AECOM Canada Ltd. (82 Points)Estimated TAC: \$1,700,000Awarded Supplier: AECOM Canada Ltd.2. R.V. Anderson Associates Ltd. (79 Points)Estimated TAC: \$1,700,000Award Date:2. R.V. Services Inc. (77 Points)Contract Term: One-time	ISD22-156	Procurement Method: RFP	Contract Value: \$1,368,158
Underpass Improvements and St. RFP Results: Budget (Capital): Within approved project budget. Anne Road Extension 1. AECOM Canada Ltd. (82 Points) Estimated TAC: \$1,700,000 Awarded Supplier: 2. R.V. Anderson Associates Ltd. (79 Points) Estimated TAC: \$1,700,000 AECOM Canada Ltd. 3. EXP Services Inc. (77 Points) Contract Term: One-time Award Date: Published Contract Award Details			
Awarded Supplier: 2. R.V. Anderson Associates Ltd. (79 Points) AECOM Canada Ltd. 3. EXP Services Inc. (77 Points) Award Date: Published Contract Award Details	Underpass Improvements and St.	RFP Results:	Budget (Capital): Within approved project budget.
Awarded Supplier: 2. R.V. Anderson Associates Ltd. (79 Points) AECOM Canada Ltd. 3. EXP Services Inc. (77 Points) Award Date: Published Contract Award Details		1. AECOM Canada Ltd. (82 Points)	Estimated TAC: \$1,700,000
AECOM Canada Ltd. 3. EXP Services Inc. (77 Points) Contract Term: One-time Award Date: Published Contract Award Details	Awarded Supplier:		
			Contract Term: One-time
	Award Date:		Published Contract Award Details
	February 6, 2023		

PUR21-127 Incontinence Supplies for Pioneer	Procurement Method: Cooperative Purchase (Mowhawk Medbuy)	Contract Value: \$350,000
Manor (2023)	Meabay)	Budget (Operating): \$350,000
Awarded Supplier:		Contract Term: One-time
Medline Canada Corporation		Published Contract Award Details
Award Date:		
February 13, 2023		
ISD22-18	Procurement Method: RFT	Contract Value: \$2,001,468
Wanapitei Water Treatment Plant		
Intake Pumphouse Valves and Piping Upgrades	RFT Results:	Budget (Capital): Within approved project budget.
	1. Pro Pipe Construction Inc. (\$2,001,468)	Estimate TAC: \$2,000,000
Awarded Supplier: Pro Pipe Construction Inc.	 Cecchetto & Sons Ltd. (\$2,066,752) Patrick Mechanical Ltd. (\$2,249,787) 	Contract Term: One-time
-	4. Bélanger Construction (1981) Inc. (\$2,605,371)	
Award Date:		Published Contract Award Details
February 16, 2023		
ISD22-80	Procurement Method: RFP	Contract Value: \$279,956
Don Lita Lift Station		
Environmental Assessment and Contract Administration Services	RFP Results (200 Points):	Budget (Capital): Within approved project budget.
	1. AECOM Canada Ltd. (194 Points)	Estimated TAC: \$400,000
Awarded Supplier:	2. J.L. Richards & Associates Ltd. (187 Points)	
AECOM Canada Ltd.	 R.V. Anderson Associates Ltd. (174 Points) EXP Services Inc. (167 Points) 	Contract Term: One-time
Award Date:		Published Contract Award Details
February 22, 2023		
CDD23-164	Procurement Method: Non-competitive (Sole Source)	Contract Value:
Supply and Delivery of Natural		\$1,748,555 based on estimated usage.
Gas (Greater Sudbury Housing	Explanation:	-
Corporation - GSHC)		Budget (Housing-Operating): \$593,200
	The GSHC is required to participate in the Natural Gas Program	
Awarded Supplier:	Advanced Commodity – Union Northeast.	Contract Term:
Enbridge Gas Inc.		Multi-Year (three-year term)
	CFTA Article 513/CETA Article 19.12: 1. (b) (ii): Services can	
Award Date:	only be offered by supplier due to exclusive rights.	Published Contract Award Details

ISD23-248 Locate Services Awarded Supplier: G-Tel Engineering Inc. Award Date: March 1, 2023	Procurement Method: Cooperative Purchase (Locate Alliance Consortium). Note: Locate Service Provider (G-Tel) provides locates on behalf of all Utility and Municipality members in the geographic area.	Contract Value: Initial: \$270,000 Potential: \$450,000 Budget (Operating): Within approved project budget. Contract Term: Multi-Year (three-year initial term, plus two, one-year extension options) Published Contract Award Details
SHO22-196 Design Build Affordable Modular Housing on Sparks Street	Procurement Method: RFT RFT Results:	Contract Value: \$6,988,223 Budget (Capital): Within approved project budget.
Awarded Supplier: Buttcon West Ltd. Award Date: March 17, 2023	 Buttcon West Ltd. (87 Points) BECC Construction Inc. (85 Points) Centreline Architecture (81 Points) Lua Construction Inc. (Disqualified) 	Estimated TAC: \$7,300,000 Contract Term: One-time Published Contract Award Details
ISD22-5 Road and Street Sweeping Services Awarded Suppliers: Part A - Jara Sweeping	 Procurement Method: RFT RFT Results: 1. Jara Sweeping > Part A - \$2,748,750 > Part B - \$4,000,000 	Contract Value: <u>Part A</u> Initial: \$2,748,750 Potential: \$4,581,250 <u>Part B</u> Not Awarded
Part C - D. Lafond Contracting Ltd. Award Date: March 17, 2023	 Part B - \$1,996,800 2. D. Lafond Contracting Ltd. Part C - \$169,811 3. A & G The Road Cleaners Ltd. Part A - \$2,811,250 Part B - \$1,959,200 Part C - \$264,900 	Part C Initial: \$169,811 Potential: \$849,055Budget (Operating): \$1,326,316Estimated TAC: \$2,500,000Contract Term: Part A: Multi-Year (three-year initial term, plus two, one-year extension options)
		Pact C: One year term plus four, one-year extension options)

		Published Contract Award Details
CPS22-160	Procurement Method: RFP	Contract Value:
Supply and Delivery of Natural		\$15,740,108 based on estimated usage
Gas	RFP Results:	
		Budget (Operating): \$3,148,022
Awarded Supplier: Direct Energy Business	1. Direct Energy Business (83 Points)	Estimated TAC: \$15,700,000
Direct Energy Busiliess	 Shell Energy North America (Canada) Inc. (62 Points) 	Estimated TAC. \$15,700,000
Award Date:	(62 1 01113)	Contract Term:
March 23, 2023		Multi-Year (five years)
		Published Contract Award Details
ENG22-1	Procurement Method: RFT	Contract Value: \$3,454,101
Road Reconstruction, Struthers		
Street, Junction Creek to Regent Street	RFT Results:	Budget (Capital): Within approved project budget.
Sireei	1. Teranorth Construction & Engineering Ltd.	Estimated TAC: \$3,841,000
Awarded Supplier:	(\$3,454,101)	
Teranorth Construction &	2. MCA Contracting Ltd. (\$3,574,870)	Contract Term: One-time
Engineering Ltd.	3. Garson Pipe Contractors (\$3,715,807)	
	4. Bélanger Construction (1981) Inc. (\$3,757,031)	Published Contract Award Details
Award Date:	5. Denis Gratton Construction Ltd. (\$3,987,945)	
March 24, 2023		

AIR23-116	Procurement Method: RFT	Contract Value: \$473,200
Supply and Delivery of a Runway Sweeper	RFT Results:	Budget (Capital): \$450,000
Awarded Supplier:	1. Team Eagle Ltd. (\$473,200)	Estimated TAC: \$450,000
Team Eagle Ltd.		
Award Date:		Contract Term: One-time
March 30, 2023		Published Contract Award Details
CPS23-92	Procurement Method: RFT	Contract Value:
Peer Support Network Training		Initial: \$272,250
and Support	RFT Results:	Potential: \$450,500
Awarded Supplier: Breakwater Institute	1. Breakwater Institute (\$272,250)	Budget (Operating): Within approved project budget.
		Estimate TAC: \$400,000
Award Date:		Contract Term:
April 18, 2023		Multi-Year (three-year initial term, plus two, one-year extension options)
		Published Contract Award Details
CPS22-194 Freightliner Model SD114 Multi-	Procurement Method: Contract Award from previous <u>RFT</u> Contract Award that allowed for an additional purchase	Contract Value: \$713,720
Function Plow Trucks	Contract Award that allowed for all additional purchase	Budget (Capital): \$945,000
Awarded Supplier: 930098 Ontario Ltd. O/A Freightliner		Contract Term: One-time
North Bay		Published Contract Award Details
Award Date:		
April 18, 2023		

CPS23-126 Aerial Bucket Truck - Forestry Awarded Supplier: Altec Industries Inc. Award Date: April 28, 2023	Procurement Method: Cooperative Purchase (Local Authority Services (LAS) - Canoe Procurement Group (Inc. Sourcewell))	Contract Value: \$322,622 Budget (Capital): Within approved project budget. Contract Term: One-time Published Contract Award Details
FES20-119 One (1) Commercial Fire Tanker Awarded Supplier: Dependable Emergency Vehicles Award Date: May 12, 2023	Procurement Method: Contract Award from Standing Offer	Contract Value: \$437,383 Budget (Capital): \$443,000 Contract Term: One-time Published Contract Award Details
ENG23-26 Surface Treatment - Fielding Road, North of Bridge to Industrial Road Awarded Supplier: Teranorth Construction & Engineering Ltd. Award Date: May 15, 2023	 Procurement Method: RFT RFT Results: 1. <i>Teranorth Construction & Engineering Ltd. (\$1,140,798)</i> 2. Beamish Construction Inc. (\$1,185,230) 3. Bélanger Construction (1981) Inc. (\$1,219,095) 4. Denis Gratton Construction Ltd. (\$1,291,530) 	Contract Value: \$1,140,798 Budget (Capital): Within approved project budget. Estimate TAC: \$997,585 Contract Term: One-time Published Contract Award Details

approved project budge
2 U
etails
approved project budge
etails
proved project budget.
etails
<u> </u>
<u>e</u>

ENG23-18	Procurement Method: RFT	Contract Value: \$4,879,833
Active Transportation		
Improvements Paris Street- Notre	RFT Results:	Budget (Capital): Within approved project budget.
Dame Avenue to Wilma Street		
	1. Interpaving Ltd. (\$4,879,833)	Estimate TAC: \$4,602,641
Awarded Supplier:	2. Bélanger Construction (1981) Inc. (\$6,139,681)	
Interpaving Ltd.	3. Teranorth Construction & Engineering Ltd. (\$6,542,935)	Contract Term: One-time
Award Date:		Published Contract Award Details
June 6, 2023		Tublished Contract Award Details
SHO23-141	Procurement Method: RFT	Contract Value: \$275,500
720 Bruce Avenue Generator		
Replacement	RFT Results:	Budget (Capital): \$300,000
Awarded Supplier:	1. T & G Electric Ltd. (\$275,500)	Estimate TAC: \$300,000
T & G Electric Ltd.	2. Maki Construction Ltd. (\$298,700)	
	3. Cecchetto & Sons Ltd. (\$303,458)	Contract Term: One-time
Award Date:	4. Modern Niagara Building Services a division of Modern	
June 9, 2023	Niagara Toronto Inc (\$388,744)	Published Contract Award Details
oune 5, 2025		Tablished Contract Award Details
AIR23-89 Rehabilitation of Taxiways Alpha,	Procurement Method: RFT	Contract Value: \$5,077,816
Bravo and Runway 04-22	RFT Results:	Budget (Capital): Within approved project budget.
Awarded Supplier:	1. Interpaving Ltd. (\$5,077,816)	Estimate TAC: \$5,282,976
Interpaving Ltd.	2. Pioneer Construction Inc. (\$6,346,430)	
	3. Canor Construction (\$7,634,439)	Contract Term: One-Time
		-
Award Date:		

CPS23-128 Pickup Trucks - One Ton	Procurement Method: Non-Competitive (Single Source)	Contract Value: \$261,406
	Explanation:	Budget (Capital): Within approved project budget.
Awarded Supplier: Cambrian Ford Sales Ltd.	Quotation procedure in liqu of open competitive producement	Contract Term: One-time
Cambrian Ford Sales Ltd.	Quotation procedure in lieu of open-competitive procurement process due to urgency (lead-time).	Contract renn. One-une
Award Date:		Published Contract Award Details
June 15, 2023	CFTA Article 513: 1. (d) if strictly necessary, and for reasons of urgency brought about by events unforeseeable by the procuring entity, the goods or services could not be obtained in time using open tendering.	
ISD23-188 Security and Enforcement	Procurement Method: Non-Competitive (Single Source)	Contract Value: \$493,824
Services for Environmental Services Facilities and Programs	Explanation:	Budget (Operating): \$575,604
Awarded Supplier:	Emergency/Urgency: Contract ISD19-56 Supplier became insolvent; this is a temporary contract until a new Contract is	Contract Term: One-time
Allied Universal Security Services of Canada	established through an open-competitive procurement process.	Published Contract Award Details
	CFTA Article 513/CETA Article 19.12: 1. (d) if strictly necessary,	
Award Date:	and for reasons of urgency brought about by events	
June 19, 2023	unforeseeable by the procuring entity, the goods or services could not be obtained in time using open tendering.	
ENG23-10 Lively Infrastructure Upgrades	Procurement Method: RFT	Contract Value: \$9,851,758
Phase 2C & 2D Lively/Walden Anderson Drive from Third	RFT Results:	Budget: Within approved project budget.
Avenue to M.R. 24	1. <i>Bélanger Construction (1981) Inc. (\$9,851,758)</i> 2. Teranorth Construction & Engineering Ltd. (\$11,500,879)	Estimate TAC: \$7,704,255
Awarded Supplier: Bélanger Construction (1981) Inc.	3. Garson Pipe Contractors (\$12,677,676)	Contract Term: One-time
Award Date: June 22, 2023		Published Contract Award Details
-		

ENG23-4	Procurement Method: RFT	Contract Value: \$1,919,774
Sanitary Sewer Upgrades,		
Bancroft Drive, Nottingham	RFT Results:	Budget (Capital): Within approved project budget.
Avenue to Levesque Street		
	1. Hollaway Equipment Rental Ltd. (\$1,919,774)	Estimate TAC: \$1,734,894
Awarded Supplier:	2. Garson Pipe Contractors (\$2,359,638)	
Hollaway Equipment Rental Ltd.	3. Bélanger Construction (1981) Inc. (\$2,455,776)	Contract Term: One-time
	 Teranorth Construction & Engineering Ltd. (\$2,569,857) 	
Award Date:		Published Contract Award Details
June 23, 2023		
ENG23-6	Procurement Method: RFT	Contract Value: \$1,531,609
Watermain Replacement and		
Pavement Rehabilitation	RFT Results:	Budget (Capital): Within approved project budget.
Sparks Street Sudbury		
	1. Denis Gratton Construction Ltd. (\$1,531,609)	Estimate TAC: \$1,548,188
Awarded Supplier:	2. Garson Pipe Contractors (\$1,847,777)	
Denis Gratton Construction Ltd.	 Teranorth Construction & Engineering Ltd. (\$1,893,652) Bélanger Construction (1981) Inc. (\$2,121,976) 	Contract Term: One-time
Award Date:		Published Contract Award Details
June 27, 2023		
ISD23-81	Procurement Method: RFT	Contract Value: \$7,346,957
Sudbury WWTP Electrical and		
Generator Upgrades	RFT Results:	Budget (Capital): Within approved project budget.
Awarded Supplier:	1. Cecchetto & Sons Ltd. (\$7,346,957)	Estimate TAC: \$5,918,500
Cecchetto & Sons Ltd.	2. WSN Construction Inc. (\$7,826,655)	
		Contract Term: One-time
Award Date:		

ENG23-52	Procurement Method: RFT	Contract Value: \$1,317,919
Lansing Avenue Twin CPS #4505 Culvert Rehabilitation	RFT Results:	Budget (Capital): Within approved project budget.
Awarded Supplier: Dominion Construction	1. Dominion Construction (\$1,317,919)	Estimate TAC: \$894,459
	 MCA Contracting Ltd. (\$1,352,857) Bélanger Construction (1981) Inc. (\$1,718,748) Terrenerth Construction & Engine engine Ltd. (\$2,407,044) 	Contract Term: One-time
Award Date: July 4, 2023	4. Teranorth Construction & Engineering Ltd. (\$2,187,614)	Published Contract Award Details
ENG23-50	Procurement Method: RFT	Contract Value: \$4,999,838
Finland St. (1020), Poland St. (1022), and Orford St. (1023) Bridge Rehabilitations	RFT Results:	Budget (Capital): Within approved project budget.
Awarded Supplier:	1. <i>MCA Contracting Ltd. (\$4,999,838)</i> 2. 1468792 Ontario Inc. o/a GDB Constructeurs (\$5,330,034)	Estimate TAC: \$5,147,833
MCA Contracting Ltd.	3. Teranorth Construction & Engineering Ltd. (\$7,201,164)	Contract Term: One-time
Award Date: July 4, 2023		Published Contract Award Details
CPS23-96	Procurement Method: RFP	Contract Value: \$33,214,245
Supply and Delivery of Gas and		Contract value: \$33,214,245
Diesel	RFP Results:	Budget (Operating): \$7,500,000
Awarded Supplier: Parkland Corporation	1. <i>Parkland Corporation (90 Points)</i> 2. Econo Petroleum Inc. (75 Points)	Estimate TAC: \$36,575,000
Award Date:	 Suncor Energy Products Partnership (73 Points) William Day Construction Ltd. (71 Points) 	Contract Term: Multi-Year (Five years)
July 4, 2023	 McDougall Energy Inc. (63 Points) Imperial Oil (Disqualified) 	Published Contract Award Details

ENG23-17	Procurement Method: RFT	Contract Value: \$2,365,135
Wanapitei Trunk Watermain Rehabilitation 6807 Hwy 17 East Coniston	RFT Results:	Budget (Capital): Within approved project budget.
	1. Bélanger Construction (1981) Inc. (\$2,365,135)	Estimate TAC: \$1,910,890
Awarded Supplier: Bélanger Construction (1981) Inc.	 Garson Pipe Contractors (\$3,186,777) Teranorth Construction & Engineering Ltd. (\$4,592,549) 	Contract Term: One-time
Award Date: July 21, 2023		Published Contract Award Details
ISD23-23	Procurement Method: RFT	Contract Value:
Operation and Maintenance of the		Initial: \$3,923,143
Household Hazardous Waste Program, Facility and Site	RFT Results:	Potential: 6,538,571
	1. GFL Environmental Services Inc. (\$1,332,422)	Budget (Operating): \$1,159,383
Awarded Supplier:		
GFL Environmental Services Inc.		Estimate TAC: \$5,046,815
Award Date:		Contract Term: Multi-Year (three-year initial term,
July 21, 2023		plus two, one-year extension options)
		Published Contract Award Details
CPS23-131	Procurement Method: Non-Competitive (Single Source)	Contract Value: \$257,960
Pickup Trucks 250 Series 4x2	Fundametian	Declaret (Operitel): Mithin engages of ansiset burdent
Awardad Supplian	Explanation:	Budget (Capital): Within approved project budget.
Awarded Supplier: Cambrian Ford Sales	Quotation procedure in lieu of open-competitive procurement	Contract Term: One-time
	process due to automotive industry market conditions.	
Award Date:		Published Contract Award Details
July 28, 2023	CFTA Article 513: 1. (d) if strictly necessary, and for reasons of urgency brought about by events unforeseeable by the procuring entity, the goods or services could not be obtained in	
	time using open tendering.	

ENG23-34	Procurement Method: RFT	Contract Value: \$2,713,889
Culvert Replacement-Various		
Locations	RFT Results:	Budget (Capital): Within approved project budget.
Awarded Supplier:	1. MCA Contracting Ltd. (\$2,713,889)	Estimate TAC: \$2,305,694
MCA Contracting Ltd.	2. Denis Gratton Construction Ltd. (\$2,953,517)	
	3. Garson Pipe Contractors (\$3,770,771)	Contract Term: One-time
Award Date:	4. Bélanger Construction (1981) Inc. (\$3,784,145)	
July 28, 2023	5. Teranorth Construction & Engineering Ltd. (\$3,796,894)	Published Contract Award Details
ISD23-247	Procurement Method: RFP (Joint Procurement with the City of	Contract Value: Approx. \$450,000 annually
Automated Speed Enforcement	Toronto - RFP 9148-19-0048)	
Program Offence Processing		Budget (Operating): Within approved project budget.
Awardad Suppliary		Contract Term: Multi-Year/Ongoing
Awarded Supplier: City of Toronto		contract remi. Multi-real/Ongoing
Award Date:		
August 1, 2023		
ISD23-146	Procurement Method: RFT	Contract Value: \$ \$1,609,450
Well Rehabilitation and Pump		
Maintenance Program (2023-2028)	RFT Results:	Budget (Capital): Within approved project budget.
Awarded Supplier:	1. Lotowater Technical Services Inc. (\$1,609,450)	Estimate TAC: \$1,900,000
Lotowater Technical Services Inc.		
		Contract Term: Multi-Year (Five years)
Award Date:		Dubliched Contract Award Dataile
August 8, 2023		Published Contract Award Details

ENG23-12	Procurement Method: RFT	Contract Value: \$2,557,999
Pavement Rehabilitation, Panache		
ake Road (MR10), From 150m	RFT Results:	Budget: Within approved project budget.
South of St. Pothier Road to Old		3
lighway 17 (MR55)	1. Interpaving Ltd. (\$2,557,999)	Estimate TAC: \$3,082,506
	2. Teranorth Construction & Engineering Ltd. (\$2,897,234)	
Awarded Supplier:	3. Pioneer Construction Inc. (\$2,973,006)	Contract Term: One-time
nterpaving Ltd.	(+-,,,	
		Published Contract Award Details
Award Date:		<u> </u>
August 9, 2023		
SD23-122	Procurement Method: RFP	Contract Value: \$742,949
Vater Wastewater Master Plan		
Jpdate	RFP Results:	Budget: Within approved project budget.
opuare		
Awarded Supplier:	1. WSP Canada Inc. (90 Points)	Estimate TAC: \$450,000
WSP Canada Inc.	2. R.V. Anderson Associates Ltd. (86 Points)	
		Contract Term: One-time
Award Date:		
August 14, 2023		Published Contract Award Details
SD23-158	Procurement Method: RFP	Contract Value: \$798,482
lacob Street Lift Station and		
orcemain Detailed Design and	RFP Results:	Budget (Capital): Within approved project budget.
Contract Administration	4 AFCOM Concerte L tot (70 Deinte)	Fatimate TAC: \$550,000
	1. AECOM Canada Ltd. (79 Points)	Estimate TAC: \$550,000
Awarded Supplier:	2. J.L. Richards & Associates Ltd. (78 Points)	Contract Torms One time
ECOM Canada Ltd.	3. R.V. Anderson Associates Ltd. (77Points)	Contract Term: One-time
Amend Dates	4. EXP Services Inc. (76 Points)	Published Contract Aurand Dataila
Award Date: August 18, 2023		Published Contract Award Details

ENG23-44	Procurement Method: RFT	Contract Value: \$5,870,874
Capreol Trunk Storm Sewer		
Upgrades and Road	RFT Results:	Budget (Capital): Within approved project budget.
Reconstruction		
	1. Teranorth Construction & Engineering Ltd. (\$5,870,874)	Estimate TAC: \$6,068,181
Awarded Supplier:	2. Garson Pipe Contractors (\$6,953,687)	
Teranorth Construction &	3. Bélanger Construction (1981) Inc. (\$7,491,986)	Contract Term: One-time
Engineering Ltd.	4. Denis Gratton Construction Ltd. (\$8,241,749)	
		Published Contract Award Details
Award Date:		
August 28, 2023		
CPS23-65	Procurement Method: RFT	Contract Value: \$3,705,902
Civic Memorial Cemetery		
Mausoleum Phase VI Addition	RFT Results:	Budget (Capital): Within approved project budget.
Awarded Supplier:	1. Alkon Ltd. (\$3,705,902)	Estimate TAC: \$3,717,000
Alkon Ltd.	2. J.N. Construction Ltd. (\$3,781,900)	
	3. Nu-Style Construction Co. (1988) Ltd. (\$4,717,000)	Contract Term: One-time
Award Date:		
September 6, 2023		Published Contract Award Details
CPS23-129	Procurement Method: RFT	Contract Value: \$596,600
Supply and Delivery of Two Ton		
Pickup Trucks and Optional Accessories	RFT Results:	Budget: Within approved project budget.
	1. Cambrian Ford Sales Inc. (\$455,600)	Estimate TAC: \$500,000
Awarded Supplier:	2. Blue Mountain Chrysler Ltd. (\$459,625)	• , -
Cambrian Ford Sales Inc.	3. Finch Auto Group (Bid rejected)	Contract Term: One-time
Award Date:		Published Contract Award Details
September 8, 2023		

ISD23-215	Procurement Method: Non-Competitive (Single Source)	Contract Value: \$546,750	
Esri Small Government Enterprise Agreement	Explanation:	Budget (Operating): Within approved project budget.	
Awarded Supplier: Esri Canada Ltd. Award Date: September 14, 2023	Schedule A 5. (11) Ongoing costs for software systems previously acquired. CFTA Article 513/CETA Article 19.12: 1. (b)(iii) due to absence of competition for technical reasons.	Contract Term: Multi-Year (Three years) Published Contract Award Details	
CDD23-97 Pioneer Manor Redevelopment	Procurement Method: RFT RFT Results:	Contract Value: \$80,460,000 Budget (Capital): Within approved project budget.	
Awarded Supplier: M. Sullivan & Son Ltd.	1. M. Sullivan & Son Ltd. (\$80,460,000)	Estimate TAC: \$53,450,332	
Award Date: September 15, 2023		Contract Term: One-time Published Contract Award Details	
ISD23-123 Sanitary Sewer System Flow Monitoring Study	Procurement Method: RFT RFT Results:	Contract Value: \$332,100 Budget: Within approved project budget.	
Awarded Supplier: AMG Environmental Inc. Award Date:	 AMG Environmental Inc. (90 Points) ADS Environmental Technologies, Inc. (74 Points) Civica Infrastructure Inc. (68 Points) 	Estimate TAC: \$400,000 Contract Term: One-time	
September 20, 2023		Published Contract Award Details	

CPS23-172	Procurement Method: RFT	Contract Value: \$312,270
HVAC Upgrades 199 Larch St., Sudbury, ON	RFT Results:	Budget (Capital): Within approved project budget.
Suddury, ON		Budget (Capital). Within approved project budget.
Awarded Supplier:	1. CTRL HVAC (\$312,270)	Estimate TAC: \$317,101
CTRL HVAC	2. Krew Contracting (\$420,641) 3. Nu-Style Construction Co. (1988) Ltd. (\$468,000)	Contract Term: One-time
Award Date:	5. Nu-Style Construction Co. (1900) Etd. (\$400,000)	Contract renn. One-time
September 29, 2023		Published Contract Award Details
ISD23-110	Procurement Method: RFP	Contract Value: \$825,891
Supply and Delivery of Water		
Treatment Plant Filter Equipment	RFP Results:	Budget (Capital): Within approved project budget.
Awarded Supplier:	1. ACG-Envirocan Inc. (94 Points)	Estimate TAC: \$1,400,000
ACG-Envirocan Inc.	2. WesTechEngineering, LLC (Disqualified)	Constant Tomme On a time
Award Date:		Contract Term: One-time
September 29, 2023		Published Contract Award Details
CPS24-115	Procurement Method: Non-Competitive (Sole Source)	Contract Value: Approximately \$450,000
Lighting Upgrades to Various City	rocurement method. Non competitive (one cource)	
Facilities	Explanation:	Budget (Capital): Within approved project budget.
Awarded Supplier: Good Energy Solutions	Grant program through Independent Electricity System Operator (IESO).	Contract Term: One-time
		Published Contract Award Details
Award Date:	CFTA Article 513/CETA Article 19.12: 1. (b) (ii): Services can only be offered by supplier due to exclusive rights.	

CPS23-149	Procurement Method: Non-Competitive (Single Source)	Contract Value: \$2,000,000 (upset limit)
Consulting Services for LMIS (Accela/Pronto) Implementation	Explanation:	Budget: Within approved project budget.
Awarded Supplier: Vision 33	Council Resolution No. FA2023-024.Contract Amount represents an upset limit for all services required.	Contract Term: One-time
VISION 33	represents an upset limit for all services required.	Published Contract Award Details
Award Date: October 7, 2023	CFTA Article 513 / CETA Exemption Article 19.12: 1) c. i) for additional deliveries by the original supplier of goods or services not included in the initial procurement, if a change in the supplier for such additional good or service (ii) would cause significant inconvenience or substantial duplication of costs for the procuring entity.	
ISD23-7 Traffic Signal and Related Devices	Procurement Method: RFT	Contract Value: Approx. \$460,000 annually
Traine Signal and Related Devices	RFT Results:	Budget (Operating): \$475,400
Awarded Supplier:		
Steel Control Services Ltd.	1. Steel Control Services Ltd. (\$608,702)	Estimate TAC: \$2,300,000
Award Date: October 13, 2023		Contract Term: Multi-Year (two-year and ten-month initial term, plus two, one-year extension options)
		Published Contract Award Details
ISD23-39 Automated Speed Enforcement	Procurement Method: RFP (Joint Procurement with the City of Toronto - RFP 9148-19-0048)	Contract Value: \$382,000 in 2024, then \$168,000 annually starting in 2025.
Systems (Equipment and		, ,
Maintenance Services)		Budget (Operating): Within approved project budget.
Awarded Supplier: Redflex Traffic Systems (Canada)		Contract Term: Multi-Year/Ongoing (Approximately 10 years)
Ltd. Award Date: October 17, 2023		Published Contract Award Details

ENG23-30	Procurement Method: RFT	Contract Value: \$678,549	
Active Transportation, Old			
Highway 69N (MR80), Val Caron, Main Street to Mall Entrance	RFT Results:	Budget: Within approved project budget.	
	1. Interpaving Limited Sudbury (\$678,549)	Estimate TAC: \$661,003	
Awarded Supplier:	2. Teranorth Construction & Engineering Ltd. (\$792,256)		
Interpaving Limited Sudbury	3. Bélanger Construction (1981) Inc. (\$814,259)	Contract Term: One-time	
Award Date:		Published Contract Award Details	
October 18, 2023			
ENG23-57	Procurement Method: RFT	Contract Value: \$2,766,732	
Miscellaneous Bridge Repairs			
Various Locations	RFT Results:	Budget (Capital): Within approved project budget.	
Awarded Supplier:	1. MCA Contracting Ltd. (\$2,766,732)	Estimate TAC: \$2,698,983	
MCA Contracting Ltd.	2. 1468792 Ontario Inc. (\$3,436,795)		
	3. Teranorth Construction & Engineering Ltd. (\$3,655,585)	Contract Term: One-time	
Award Date: October 18, 2023		Published Contract Award Details	
October 18, 2023		Fublished Contract Award Details	
CPS23-171 Supply and Delivery of	Procurement Method: RFT	Contract Value: Approximately \$120,000 annually (based on usage)	
Automotive Lubricants	RFT Results:	(based on usage)	
	Ri i Results.	Budget (Operating): Within approved project budget.	
Awarded Supplier:	1. Petro-Canada Lubricants (various unit prices)		
Petro-Canada Lubricants	2. Pepco Corp. (various unit prices)	Estimate TAC: \$600,000	
	3. Source Atlantic Ltd. (various unit prices)	······································	
Award Date:		Contract Term: Multi-Year (three-year initial term, plu	
October 30, 2023		two, one-year extension options)	
		Published Contract Award Details	

SHO23-198	Procurement Method: RFT	Contract Value: \$437,799
Boiler System Replacement 166 Louis St., Sudbury, ON	RFT Results:	Budget (Capital): \$445,504
Awarded Supplier: Mike Witherell Mechanical Ltd.	1. <i>Mike Witherell Mechanical Ltd. (\$437,799)</i> 2. Cast Construction Inc. (\$596,771)	Estimate TAC: \$300,000
	z. Cast Construction Inc. (\$596,777)	Contract Term: One-time
Award Date:		
November 2, 2023		Published Contract Award Details
FES23-160	Procurement Method: RFT	Contract Value: \$2,868,942
Supply and Delivery of Pumper Fire Trucks	RFT Results:	Budget (Capital): \$2,920,000
Awarded Supplier: Dependable Truck and Tank Limited	1. Dependable Truck & Tank Ltd. (\$1,434,471) 2. Darch Fire Inc. (\$1,529,336)	Estimate TAC: \$1,710,000
o/a Dependable Emergency Vehicles		Contract Term: One-time
		Published Contract Award Details
Award Date: November 7, 2023		
ISD23-195	Procurement Method: RFP	Contract Value: \$415,103
Detailed Design, Contract Administration and Inspection Services for the Spruce Street Lift	RFP Results:	Budget: Within approved project budget.
Station Project	1. <i>EXP Services Inc. (80 Points)</i> 2. AECOM Canada Ltd. (79 Points)	Estimate TAC: \$550,000
Awarded Supplier: EXP Services Inc.	 R.V. Anderson Associates Ltd. (79 Points) J.L. Richards & Associates Ltd. (76 Points) 	Contract Term: One-time
Award Defe		Published Contract Award Details
Award Date: November 10, 2023		

PUR22-174 Supply and Delivery of Six (6) Nova Diesel 40ft Buses Awarded Supplier: Nova Bus Corporation Award Date:	Procurement Method: Cooperative Purchase (Metrolinx Cooperative)	Contract Value: \$4,970,584 Budget (Capital): Within approved project budget. Contract Term: One-time Published Contract Award Details
November 18, 2023		
ENG23-1 Road Reconstruction Loach's	Procurement Method: RFT	Contract Value: \$5,103,958
Road: Armstrong Street to Oriole Drive and Armstrong Street: Dead	RFT Results:	Budget (Capital): Within approved project budget.
End to Loach's Road	 Teranorth Construction & Engineering Ltd. (\$5,103,958) Denis Gratton Construction Ltd. (\$5,665,967) 	Estimate TAC: \$5,395,450
Awarded Supplier: Teranorth Construction &	3. Bélanger Construction (1981) Inc. (\$5,913,949) 4. Garson Pipe Contractors (\$7,603,564)	Contract Term: One-time
Engineering Ltd.	5. Interpaving Ltd. (\$8,083,783)	Published Contract Award Details
Award Date: November 24, 2023		
ISD23-218 Sudhum Londfill Site Inhound and	Procurement Method: RFT	Contract Value: \$387,000
Sudbury Landfill Site Inbound and Outbound Weigh Scales Repairs	RFT Results:	Budget (Capital): Within approved project budget.
Awarded Supplier:	1. Alkon Ltd. (\$387,000)	Estimate TAC: \$160,000
Alkon Ltd. Award Date:	2. Cecchetto & Sons Ltd. (\$794,446)	Contract Term: One-time
November 27, 2023		Published Contract Award Details

ENG23-33 Guide Rail Replacements -	Procurement Method: RFT	Contract Value: \$389,456
Various Locations	RFT Results:	Budget: Within approved project budget.
Awarded Supplier:	1. <i>M</i> & G Fencing Inc. (\$389,546)	Estimate TAC: \$596,654
M & G Fencing Inc.	 Centennial Contracting Ltd. (\$391,570) Alexman Contracting Inc. (\$636,868) 	Contract Term: One-time
Award Date:		
November 30, 2023		Published Contract Award Details
ENG23-37 Culvert Replacements -	Procurement Method: RFT	Contract Value: \$1,942,665
Sunderland Rd., Garson-Coniston Rd. (MR 90), & Long Lake Rd. (MR	RFT Results:	Budget (Capital): Within approved project budget.
80)	1. Garson Pipe Contractors (\$1,942,665) 2. Teranorth Construction & Engineering Ltd. (\$2,231,576)	Estimate TAC: \$2,400,000
Awarded Supplier:	3. Denis Gratton Construction Ltd. (\$2,341,602)	Contract Term: One-time
Garson Pipe Contractors	4. MCA Contracting Ltd. (\$2,446,981)	
	5. Bélanger Construction (1981) Inc.(\$2,589,750)	Published Contract Award Details
Award Date:	6. Hollaway Equipment Rental Ltd. (\$2,750,813)	
December 11, 2023		

AMENDMENT TO: 2023 Q4 (October - December 2022), APPENDIX B – Non-Competitive Contract Awards > \$100,000

Add:

Contract Number/ Description/Awarded Supplier(s)	Procurement Method	Procurement Process Results or Other Explanation	Contract Value & Details	<u>Budget</u> Procurement Estimate
PUR22-116 Ambulances (6)	Non- Competitive	Non-Competitive Explanation: Council Resolution CC2023-65.	Contract Value: \$1,152,945 Award Date: 09/12/2022	<u>\$1,350,000(C)</u> N/A
Awarded Supplier: Demers Ambulances Manufacturer Inc.	(Sole Source)	CFTA Article 513/CETA Article 19.12: 1. (b) if the goods or service can be supplied by only a particular supplier and no reasonable alternative or substitute goods or services exist for any of the following reason: (iii) due to absence of competition for technical reasons.	Contract Term: One-time Published Contract Award Details	Note: This Contract Award is for the purchase of three ambulances to be delivered in 2023 and three ambulances to be delivered in 2024.
ISD23-3		Non-Competitive Explanation:	Contract Value: \$267,720	
User Data Licence Agreement for Land Registry Data Management Awarded Supplier: Teranet Inc.	Non- Competitive (Sole Source)	Purchasing By-Law Schedule "A" Exemption 5. (11) Ongoing costs for software systems previously acquired. CFTA Article 513/CETA Article 19.12: 1. (c) for additional deliveries by the original supplier of goods or services that were not included in the initial procurement, if a change of supplier for such goods or services: (i) cannot be made for economical or technical reasons such as requirements of interchangeability or inoperability with existing equipment, software, services, or installations procured under the initial procurement.	Award Date: 29/12/2022 Contract Term: Multi-Year (five-year term) Published Contract Award Details	\$232,100(O) Note: This budget will be used for multiple <u>contracts/purchases.</u> N/A